

# Home Furniture



# Living Room 2023

# Living Room

Page 2 Sofa Page 71 Recliner Page 87 Wing Chair Page 98 Coffee Table Page 154 Chest of Drawers Page 164 HEC & TV Units Page 63 Sofa Bed

Page 84 Casual Seating

Page 90 Pouf

Page 132 Corner Table

Page 155 Display / Media Units Muffy

2

# goom interio

# Muffy V2



## Features

- The comfiest sofa in the house, made to offer
- An experience cushioned in
- sofa can be re-fluffed with extra fibre as the product ages, to regain its original heavenly essence.

Burgundy

Navy Blue

# Measurements

- maximum cloud-like comfort.
- an embrace of fluffy softness.
- Every loose cushion in the

**Colour & Material** 

FABRIC

1 Seater



101cm











## Features

- The comfiest sofa in the house, made to offer maximum cloud-like comfort.
- An experience cushioned in an embrace of fluffy softness.
- Every loose cushion in the sofa can be re-fluffed with extra fibre as the product ages, to regain its original heavenly essence.

## **Colour & Material**

LEATHERETTE





1 Seater





2 Seater

157.5cm



Details



# goom interio







2 Seater





Nebula V3

4

# goom interio

# Harmony V2

# Features

- Innovative and ergonomically designed with a high backrest and adjustable headrest.
- Reclines to a maximum position of 105 degrees with noiseless movement for full relaxation of the spine.
- Bluetooth-enabled music system and flexible LED reading lamp.
- Upholstered in cooling polyester fabric that is easy to keep clean.



## Measurements

## FABRIC

**Colour & Material** 







Details



Seat Height

46.0

46.0

46.0

Height

93.0

93.0

93.0

Depth

97.5

97.5

97.5

## • Contemporary design ideal for All sizes in cm social gatherings and occasions.

Measurements

1 Seater

2 Seater

3 Seater

Width

101.0

166.0

231.0

- Carefully balanced proportions with a special attention to detail and focus on comfort.
- Adjustable headrest and spacious seating.

Features

- The characteristics of a modular lounge with a touch of grandeur.
- Pine wood frame enhances stability of the product, and the metal stiffeners add rigidity to the structure.
- Non-touch areas covered in quilts for a more premium look and feel.

## **Colour & Material**

## **FABRIC & LEATHERETTE**



Grey & Ash

# Details

# Proportion





# goom interio




174cm





162cm



# goom interio

Living Room / Sofa

# **Broadway V2**

Modular Concept



## Features

- Chic modular design that can be configured to your needs. Ideal for media rooms, living rooms, or lounges.
- Everything from the armrests to the individual units can be easily moved around, allowing you to refresh the look of your living space with ease.
- Spacious design that can seat as many people as you want.

# Measurements

9 Seater



# 3 Seater



Colour & Mater	ial
FABRIC & LEATHE	RETTE
STANDARD	
	Ada Sa











69cm Small Corner

Measurements

1 Seater



CUSTOMIZED



44cm

Details

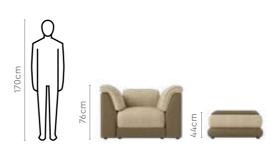


96cm

Ottoman



Proportion









Details



goom interio

# **Orlando** Plus



## Features

- Pure leather upholstery that stretches and moulds to the shape of the individual frame without sagging, losing form, cracking, or peeling.
- Recron-filled high backrest that supports the entire body along with the shoulder and head for enhanced comfort.
- with soft foam with symmetrical stitching lines.
- which facilitates cleaning.
- with aesthetic piping and rounded soft edges.
- to Double Webbing -S-spring + Nylon.
- Solid wood frame along with the plywood cross section offers more rigidity to the sofa.

# Measurements







# **Colour & Material**

PURE LEATHER









99.5cm

99cm



## Proportion

# **PVC LEATHER**

**Colour & Material** 

Features

resistant.

storage.

look.

• PVC upholstery which is dust

• Wooden armrests give a

• Magazine packet for

• Soft foam and lumbar

support for comfort.

the entire body.

• Prominent demarcation of

seats which gives a rugged

• High backrest which engulfs

regal aesthetic, and are

rounded at touch points.



















# Measurements









- - Demarcated seats filled
  - Elevated from the ground
  - Excellent craftsmanship
  - Enhanced longevity owing





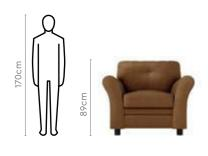
Aristocrat



# goom interio

182cm

# Proportion



X

Features

• Elevated sofa upholstered

attention to ergonomics.

• Understructure made of a

solid wood frame with a

foam, and polyester fibre

• Recron-filled armrests and

ergonomic lumbar support.

Black

backrest with quilts for

plywood cross section.

• S-spring webbing, soft

seating.

**Colour & Material** 

COMPOSITE LEATHER

• Designed with special

touch points.

in pure leather in prominent

goom interio

Living Room / Sofa

# Cedar



## Features

- Distinct-looking mid-back sofa with a curved backrest and angular wooden armrests.
- Sheesham wood, making it extremely sturdy and resilient to insects, fungus, and mold.
- support, and soft foam for comfortable seating.

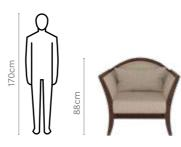




1 Seater



Proportion







- Crafted from long lasting
- Recron-filled cushions for back

# **Colour & Material**

FABRIC + SHEESHAM WOOD

















93cm

Measurements

1 Seater

3 Seater













# Details











**Orleans Advance** 



# goom interio





**NATION** Range of solid wood products

192cm

Pair with



→Pg103

Meraki **Corner Table** 









goom interio

 Living Room / Sofa

13

# Majesta Plus With Wing Chair



# Features

- Durable and ergonomic statement piece made from pure leather upholstery at prominent touch points.
- Clearly visible top grains of leather adds to its aesthetic appeal, with soft foam at armrest and backrest for added comfort.
- Chesterfield design on the backrest lends it a premium, unique look and feel.
- Seasoned solid wood frame and a plywood cross section in the understructure ensures durability.
- Sturdy rubber wood rounded legs that can easily take heavy loads, giving you the freedom to sit on it as you like without fearing damage.

# Colour & Material

PURE LEATHER



Majesta Plus Sofa Set 1 Seater 2 Seater

In the set

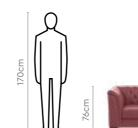


3 Seater



# Measurements 3 Seater





Proportion

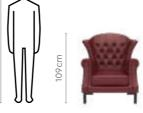


1 Seater

84cm

2 Seater

Measurements





84cm

Details



# Measurements

Wing Chair



Details










152cm











Camber

14

goom interio

# Latitude



## Features

- An adjustable headrest and
- The soft sheen of pure leather enhances the aesthetics, with the top
- The framework of Pine wood ensures durability for a long-lasting experience.
- Superlative seating comfort with a soft, firm, and bouncy feel.

# Measurements

- the generous high backrest ensure ergonomic support for the entire body.
- grains clearly visible.



## **Colour & Material**











## Features

- Contemporary design mounted on stainless steel legs and upholstered in full grain aniline leather.
- Slim base with a spread out top that creates an aesthetic combination of function and comfort.
- When upright, the adjustable backrest provides ample support for the neck and spine, useful for watching TV or unwinding.
- Comes with a broad armrest that boasts a curvilinear design for added comfort, and a premium aesthetic.

## **Colour & Material**

ANILINE LEATHER







178.3cm

Ottoman

121cm

2 Seater

3 Seater

100cm

Measurements

1 Seater







# goom interio









**Rhythm V2** 

16

goom interio

# **Doyen Advance**



## Features

- Sturdy and solid body and frame made from Godrej Interio's exclusive natural wood — Dura-wood.
- Dura-wood is an inherently strong durable wood with a rustic charm, and is specially treated to make it resistant against termites and seasonal changes.
- Fabric upholstery and classic style.
- Elevated from the ground for easy cleaning.

## Colour & Material

FABRIC



SHEESHAM WOOD



# Measurements

- - - 73.5cm

3 Seater



Proportion





# Features

- Special 3D-woven fabric that creates an interesting pattern and increases durability when compared to regular fabric.
- Sofa understructure made from tropical hardwood, with the 3-seater featuring a unique fifth leg for additional structural support.

# **Colour & Material**

**3D WOVEN FABRIC** 



Proportion





Measurements



86cm

# 3 Seater

83cm

83cm

Details







# grow interio



wood products















# goom interio

 Living Room / Sofa

19

# Vertex



## Features

- High-back sofa offering firm lumbar support for comfortable upright or casual seating.
- Broad seating space plus longer length of the 3-seater makes it ideal for napping or relaxed lounging.
- A unique and aesthetic armrest, with a wooden panel on top, which doubles up as a coffee table.
- Comes in LH and RH configurations for higher flexibility.

Measurements



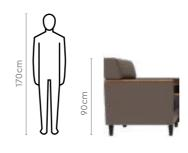
Pair with Skyline **Corner Table** 











# goom interio

## Measurements

1 Seater



98cm

2 Seater







208.5cm

82cm



Details





for interio



## Features

- L-shaped sofa with cooling polyester fabric upholstery.
- Recron-filled back cushions and soft foam elevated seating for added comfort.
- Interchangeable chaise for flexible styling.
- Snap fit for minimum assembly time.

## Measurements

Pair with Harmony

 $\rightarrow$  Pg 108

**Coffee Table** 



Harmony

 $\rightarrow$  Pg 130

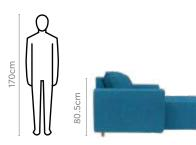
Corner Table



FABRIC



Proportion





# Arcade



## Features

## Measurements

- High-back sofa offering firm lumbar support for comfortable upright or casual seating.
- Adjacent display storage units can be configured in 4 different ways, depending upon the user's storage needs.
- Detachable top lid of the display storage box can be used as a side tray for the sofa.

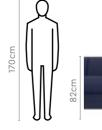




FABRIC



Proportion



# from interio

Details



goom interio



Height

85.0

Depth

80.0

3 Seater

Seat Height

47



All sizes in cm

2 Seater

1 Seater

## Features

- Robust rubber wood frame.
- Easy-to-maintain PVC upholstery.
- Demarcated seats with clean stitching lines.
- Soft foam for sinking feeling.
- Compact size for space management.

## **Colour & Material**

PVC

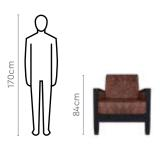


80cm 69cm 183cm

Width

125.0

Proportion





Living Room / Sofa

# **Rio Plus**



## Features

- Sound structure and frame made using choicest tropical wood.
- Synthetic leather upholstery requires minimum upkeep while offering the rich look of leather.
- Comes in a compact form that offers utmost comfort while occupying very little space.

# Measurements

1 Seater





84.5cm

3 Seater

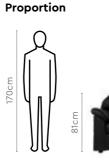


84.5cm

**Colour & Material** 

SYNTHETIC LEATHER





# goom interio

2 Seater





87.5cm

132cm



Details





goom interio



## Features

- Contemporary meets classic in this stylish design.
- Combination of solid wood and plywood lends a sturdy structure to the sofa. Where the plywood adds moisture resistance and is termitefree; the thick solid wood is knot-free which makes for a robust frame.
- PVC weight bearing legs can easily take heavy loads.
- Special attention to overall finish and comfort to enable multi-use and ease of various seating postures.

## **Colour & Material**

## SYNTHETIC LEATHER



Measurements



3 Seater


82.5cm

Proportion









# Living Room / Sofa

# Hexa



# Features

- Quilted cushions with wooden accents under the armrests add character and charm.
- Recron-filled cushions provide a comfortable sinkin feel with lumbar support.
- Curved, slender armrests with waterfall edges support leaning.
- Easy to clean, water-proof upholstery withstands daily use, built to endure.

- 3 Seater





## **Colour & Material**

# SYNTHETIC LEATHER



# Details







2 Seater





179cm







# 25

# goom interio

# 





83cm



# goom interio

# Conforto

# Features

- Generous lumbar support that embraces the entire back for optimum comfort.
- Easy to clean and low maintenance synthetic leather upholstery, giving it a smooth and rich finish.
- Strong rubber wood legs that can withstand rough usage.



# Measurements

1 Seater



3 Seater



Details





# **Opulent Plus**

## Features

- High quality multi-step specially treated plywood sofa frame that is termite and bug resistant.
- Contemporary two-tone PVC upholstery that is cool to touch, abrasion resistant, and easy to maintain.
- Fine craftsmanship reflected in the masterful finish, making it a sofa for artistic minds.
- Stainless steel legs enhance aesthetics and prevent the sofa from rusting.



# **Colour & Material**

# SYNTHETIC LEATHER





Measurements









203cm

Proportion







LEATHERETTE

Colour & Material





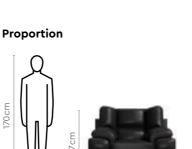















In this set

Opulent Coffee Table

→Pg104

# goom interio







Features

long hours.

curves.

**Jinerio** Nx

• Enhanced mid-back sofa with quilted lumbar support and backrest divided into two Recron-filled cushioned pockets, making it suitable for comfortable seating for

Boasting a stylish dual colour upholstery, this sofa is inspired by the British Club style and has a mid-century modern aesthetic with clean lines and gentle organic

• Ergonomically-designed generous armrests of the sofa with its rounded form provide ample space to rest

arms in multiple postures.

# 28

# goom interio

# Elliptica



# Measurements

1 Seater

# **Colour & Material**

FAB LEATHER (MICRO FIBRE)







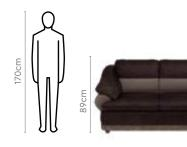


2 Seater



156cm

Proportion





Details

93.5cm



## Features

- The Elliptica is a stylish solution that maximizes seating while minimizing the floor space required.
- The elliptical corner seat with a PU matte finish serves as a platform for displaying artifacts and vases.
- Fine craftsmanship with a solid wood frame designed to last and create unforgettable memories.

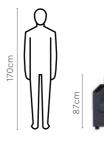
# **Colour & Material**

SYNTHETIC LEATHER & FABRIC





Proportion







# goom interio





# for interio

=

Living Room / Sofa

# Dias



## Features

- Designed as a solution to meet the work needs of multiple users at home, this range consists of three modules bundled into one package.
- Desk armrest is fixed with a grommet, which allows the power strip cable to escape to the floor to connect with the main power socket in the room.
- Spacious desk of 95 × 30cm, good enough for laptop, desk lamp, mouse, and even a coffee mug.

# Colour & Material

## FABRIC



# In the set







## Measurements



## Details









ŕ



Measurements

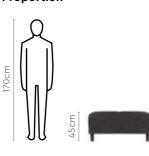
Mini Seat

53.5cm


## Details



Proportion



Bench



Details











goom interio

Living Room / Sofa

# Plenta



179cm

## Features

- The Plenta L-shaped sofa is the perfect solution for space management, bringing style and comfort.
- Luxurious sinking feeling with soft foam upholstered in cool fabric.
- Mid-backrest ensure shoulders are well-supported. Broad armrest promotes ergonomic posture.
- The solid Pine wood structure adds robustness and longevity.

## **Colour & Material**

## SYNTHETIC LEATHER & FABRIC



Proportion







76.5cm

244cm





## Features

## Measurements

- The Cosy sofa is a space-saving solution, elevating your living space with its cozy vibes.
- Recron-filled pillows and soft foam seats, upholstered in fabric, provide ultimate comfort.
- The lift-up corner storage is handy for storing books, snacks, or clutter.
- Solid wood frame and quality materials ensure long-lasting value.



194cm



# **Colour & Material**


SYNTHETIC LEATHER & FABRIC



Burgundy &

Grey





# goom interio



## Details





goom interio

# Entice



## Features

- Fibre-packed backrest for sink-in comfort.
- waterfall edges provide the right contour for resting arms and heads in a liedown position.
- to the backrest with Velcro and can be removed for

Measurements

1 Seater



3 Seater



## **Colour & Material**

SYNTHETIC LEATHER



# Chandler



## Features

- Demarcated cushion for spinal support. Wide armrests designed for function and comfort.
- Channel stitching on the back paired with the wooden accent under armrests evoke a regal look.
- Excellent finish in synthetic leather that is easy to maintain and withstands everyday use and all weathers.













In this set

2 Seater







# **Colour & Material**

SYNTHETIC LEATHER





## Measurements


- Broad armrests with soft
- Back cushions are attached easy cleaning.
- Elevated from the ground for easy floor cleaning.

Details



# 35







Features

Bayflow

• A trendy, luxurious sofa with

tufted bench seating that

adds style to any interior.

multiple colour options for

support and panel details

• Elevated on cylindrical legs

that facilitate easy floor

single or dual-tone schemes.

• Curvaceous contours in

• Comfortable full back

in solid wood finish.

36

# goom interio

# Collet V2

## Features

- Modular seating with the freedom to mix and match according to the space and use case.
- Luxurious seating with the comfort of soft foam seats, generous armrests, and a soft fibre-filled high backrest.
- Frame made from a combination of pinewood and plywood, making it sturdy, resistant to moisture and termites, and is knot-free.

Colour & Material

# **Colour & Material**

cleaning.

## SYNTHETIC LEATHER





Measurements

1 Seater

89cm

97cm





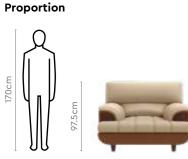


In this set















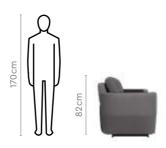
Pebble + Dark Grey

80.5cm

# LH 1 Seater (also available in RH)



Proportion





# Measurements

# 2 Seater



Details



# goom interio

# 

3 Seater



142cm





LH Chaise (also available in RH)



Petal

• Premium pinewood procured from New Zealand is used for the frame. Specially treated to be knot-free and termite

• Additional horizontal metal stiffeners make the frame

• Load bearing rubber wood rounded legs aid free multiposture use without the fear

• Contemporary aesthetic polyester fabric upholstery that is abrasion-resistant, and cool to the skin.

Features

proof.

more robust.

of damage.

**Colour & Material** 

FABRIC

# goom interio

Living Room / Sofa

# Orbit



## Features

- Surface space can be used as a dock for living room utilities.
- Partitioned seat and backrest with accentuated lumbar support area, makes the sofa appear broad while occupying a small footprint.
- Ergonomically designed high backrest and seating offers firm lumbar support, facilitating comfortable upright or casual seating.

# Colour & Material

FABRIC


Toffee





Taupe (launching soon)





Proportion

Measurements

225.8cm

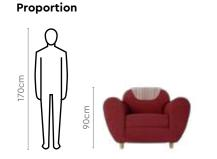
# Measurements

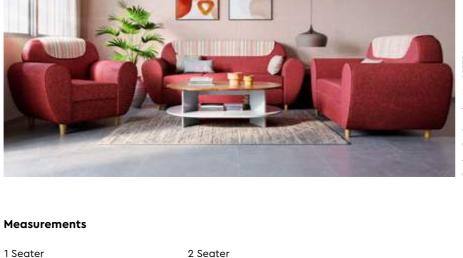


# In this set

Osaka **Coffee Table** →Pg109

# Details













82cm












# 



# 39

# Goom interio









# goom interio

# Monarch



## Features

- Seasoned solid wood frame having undergone multi-step treatment for protection against termites and bugs.
- High quality synthetic leather upholstery that can be easily cleaned using only a piece of cloth.
- Upholstery that is resistant to cracking and fading, making it a durabile addition to your space.

# **Colour & Material**

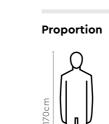




- High backrest and spacious seating designed ergonomically for enhanced shoulder and neck support.

Burgundy

Black



# Features

• A combination of geometrical yet curvilinear design, with excellent fit, finish, and aesthetics.

Supreme

- Solid rounded armrest facilitating good body posture while sitting.
- Stylish details such as wrinkle at armrest along with buttons.
- Mid backrest providing enhanced ergonomic comfort.



# Colour & Material

# SYNTHETIC LEATHER



# FABRIC







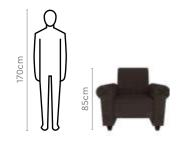


Measurements

1 Seater

80cm


Proportion



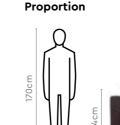




81cm







# 41

# goom interio



# Details





Amethyst

42

goom interio

# **Bevelark**



## Features

- Minimal, angular backrest meets eye-catching plump seating with generous back that let you lounge with a bit of support.
- of pinewood with plywood
- Family-friendly fabric upholstery makes it a good addition to homes with kids
- cross-section.
- and pets.

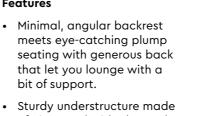
Colour & Material

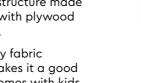
SYNTHETIC LEATHER











1 Seater











## Features

- Fibre-packed, extra plump back cushions for optimal comfort and ergonomic support.
- Upholstered in easy to maintain synthetic leather.
- Wide armrests for mobiles, books, knick-knacks.
- Elevated off the ground for easy floor cleaning.
- Sturdy and durable structure to create enduring memories.











In this set





Meraki Corner Table  $\rightarrow$  Pg 133





**Colour & Material** 







# goom interio



**Parto Plus** 

44

goom interio

# Rejoice



## Features

- Sturdy framework made of solid wood for greater longevity.
- Generously cushioned backrest with rounded armrests for comfort seating.
- Tufting at the back adds to the aesthetics.
- Low maintenance synthetic leather upholstery that is easy to clean.

# Measurements

1 Seater



3 Seater



**Colour & Material** 

SYNTHETIC LEATHER









## Features

- Backrest with a horizontal stitch line gives a comfortable cushioned look.
- Compact, contemporary design that leaves enough space for other furniture and is easy to maintain.
- Demarcated seating with special attention to overall finish.
- Wood accents add warmth to the aesthetics.

# **Colour & Material**

## SYNTHETIC LEATHER





Measurements









In this set

2 Seater

Davy **Coffee Table**  Davy Corner Table











# 45

# goom interio





176.5cm



In this set







goom interio

Living Room / Sofa

Proportion

# Rewind



# Features

- Aesthetically pleasing, mid-back designer backrest with tufts and clean stitching.
- Rounded armrests with soft foam seating provide ergonomic comfort.
- Easy-to-clean synthetic leather or fabric for the cool touch and feel.

# **Colour & Material**

## FABRIC



## SYNTHETIC LEATHER



# In the set **Rewind Sofa Set**

1 Seater

2 Seater

3 Seater



**Opulent Plus Coffee Table** 



→Pg104







Measurements

1 Seater

2 Seater



127.5cm

3 Seater



175cm

# Details



*from interio* 







Features

**Bobbin**<sup>®</sup>

• Crafted with Pinewood

obtained from the forests of

New Zealand, the frame of

free and termite resistant,

increasing its durability.

• Works in different activities

or large spaces.

the sofa is treated to be knot-

and settings - as corner seats

in a room, a cosy living room,

clean and straight lines which

corner of the house, freeing up

space plus providing seating

make for a safe, child-friendly

• Soft and padded edges

addition to your homes.

• Two-seater shape defined by

allow you to place it in any

48

# goom interio

# Gradient

# Features

- Designed as an affordable solution that doesn't compromise on function and comfort.
- Consists of three modules that can be combined to form living room layouts, or used individually to create cosy corners in a home.
- Frame crafted from Pinewood that's obtained from New Zealand's forests, treated to be knot-free and termite resistant to increase the durability of the sofa.
- Three-seater shape is defined by clean and straight lines making it versatile and easy to style.
- Soft and padded edges make for a safe, childfriendly addition to spaces.

Ocean

Chocolate

**Colour & Material** 

FABRIC



## Measurements

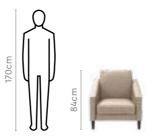






85cm













Proportion





# **Colour & Material**

FABRIC

options.

Charcoal Magenta Tan Grey



































2 Seater





82cm





82cm









# goom interio



2 Seater





126.5cm





Measurements

Purple

Haze

# goom interio

Living Room / Sofa

# Highrolla®

# Features

- A perfect solution to all types of seating needs.
- Console is deep enough to store books, remotes, laptop bags etc.
- 100% polyester fabric with natural linen-like appearance.
- Saves space plus offers flexibility to use the modular units in various corners of the space, or all together as a larger piece of décor.



# **Colour & Material**





MTO Swatches



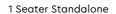
All sizes in cm	Width	Depth	Height	Seat Height
1 Seater Standalone	77.0	85.0	88.0	42.0
2 Seater Standalone	132.0	85.0	88.0	42.0
3 Seater Standalone	186.0	85.0	88.0	42.0
Wing Chair	77.0	85.0	98.5	42.0
1 Seater Modular	55.0	85.0	88.0	42.0
2 Seater Modular	110.0	85.0	88.0	42.0
3 Seater Modular	164.0	85.0	88.0	42.0
Corner Sofa	83.0	83.0	88.0	42.0
Chaise	55.0	158.0	88.0	42.0



Proportion









77cm

## 2 Seater Standalone



132cm

## 3 Seater Standalone



Proportion





77cm

Chaise















# goom interio

Living Room / Sofa

# Flight



# Features

- Seating combines the support of an S-spring at the bottom, topped with a primary layer of super soft foam and a Recron cushioning for extended comfort and sinking feeling.
- Recron foam in the back cushion lends superior support every single time.
- The vibrant colour combination and fine fabric upholstery makes it an enviable addition to your space.
- Combination of pinewood and plywood lends a durable frame structure, with plywood's resistance to moisture and termites, plus thick knot-free robustness of pinewood.










# Details

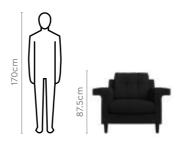






84.5cm

# Proportion



# Goom interio

# Measurements



Colosseum

54

goom interio

# Legend



## Features

- An inviting combination of simplicity and luxury, the Legend sofa adds strong character to any living space with its crisp, angular lines.
- Mid-backrest, broad armrests, long-lasting, resilient cushions provide continual comfort and ergonomic support. Legs are fitted with bushes for scratchfree, easy movement.

## Measurements

81cm

3 Seater

81cm

Proportion

- 1 Seater

# Colour & Material

SYNTHETIC LEATHER







## Features

- Smooth rounded flow back with firm support aiding upright or casual seating.
- Broad seating space and longer length of the three-seater makes it an ideal place for napping or relaxed lounging.
- Rounded corners make the space free flowing and inviting.
- Two-level matt membrane display surface on the corner junction serves as a generous decking area for books, gadgets, décor etc.



# **Colour & Material**






Proportion





Measurements



# 55

# goom interio

## 





# Details







goom interio

# Pangram



## Measurements

1 Seater Standalone



## 3 Seater Standalone



## 2 Seater RH (same for LH)









Details



## Features

- The Pangram features dualtoned sofas designed to become the focal point of your living space.
- Multiple configurations allow custom layouts.
- Upholstered in durable fabric, foam-filled for comfort.
- Centre and corner tables with elegant wood accents provide ample surface area and concealed compartments for storage.

# **Colour & Material**

FABRIC







2 Seater Standalone

3 Seater Standalone

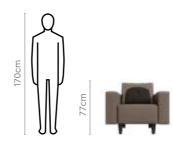
1 Seater Standalone



L Shape Sofa



Proportion







# grow interio

## 2 Seater Standalone





187cm



# 3 Seater RH (same for LH)





goom interio

# Suez



## Measurements





3 Seater

Ottoman

57cm



## Features

- The Suez offers 1-, 2-, and 3-seater options upholstered in luxe tobac-colored synthetic leather and premium brown fabric for creating stunning single or dual-toned layouts.
- Optional armrests offer continuous support from the mid-backrest to the wide, angular armrests.
- Plush cushioning, tufted backrest, and ottoman enhance the aesthetics and comfort.

## Colour & Material

SYNTHETIC LEATHER & FABRIC









1 Seater



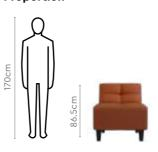
3 Seater with armrest



Ottoman



Proportion



Details







3 Seater with armrest









Tyrant

# 60

# goom interio

# Attix

# Features

- Designed to provide a superior experience both as a sofa and as a bed, with unique side storage which inspired the name Attix.
- Multi-use storage units with soft closing hinges.
- Easy pullout mechanism to convert into a bed by pulling out the bottom drawer. Flip the top part of the quality sofa seat mattress onto the hidden shallow storage.
- Special anti-stain Polyester fabric upholstery, soft topper foams, and quilted details for enhanced comfort.
- Wedge-shaped mobile backrests with firm support.

## Colour & Material

FABRIC

Proportion

# Measurements

# Sofa





# Features

- A sleek sofa with a streamlined silhouette and boxy flare, the Tyrant is built to endure built on a solid wood framework. The square padded backrest enhances the overall aesthetics.
- Soft, resilient foam provides comfort while the midbackrest offers ergonomic support. Synthetic leather upholstery is easy to maintain.

# **Colour & Material**

## SYNTHETIC LEATHER



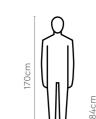
## Measurements



3 Seater



## Proportion













# goom interio







# goom interio

154cm

# **Transpose**®

- Premium comfort plus a functional sofa-cum-bed without compromising on the aesthetics.
- transforms into a bed easily and has ample storage space, a perfect solution for city dwellers.
- and well engineered functionality, it gives value for money considering the spaces it occupies.



# Colour & Material

# Measurements

Sofa





104.5cm



Details



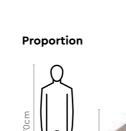


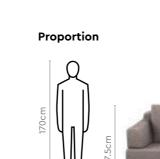
- Upholstered sofa that
- Contemporary looks

FABRIC











# Cubicon

## Features

- Multi-functional and multi-utility with storage; assemble into a three-seater sofa + L-shaped sofa + sixseater sofa + day bed.
- Portable, self-supporting back cushions and soft foam mattresses with uniform thickness for superior sleeping comfort.
- Dual safety latch in bed mode for stationary unit, and hidden storage with detachable felt fabric cover.
- Smooth pull out mechanism for transformation from sofa to bed and vice versa, which is noiseless and easy.
- Excellent space management, as the sofa can be turned into two seperate beds.

# **Colour & Material**

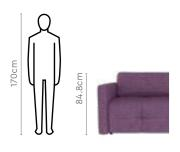
FABRIC





Details







# Measurements



102cm








# goom interio







200cm





City V2


# 64

# goom interio

# Windsor

# Features

- Innovative solution for compact space with storage.
- Transformation from sofa to bed or bed to sofa is smooth, safe, and requires only a light pull, making it kids or grandparents friendly.
- Added functionality of storage beneath the seat.
- Armrest can be adjusted by inbuilt click-clack mechanism for casual or formal seating.



All sizes in cm Sofa Bed



















Measurements

Sofa

800





225cm

114cm

## Features

- Microfibre fabric upholstery gives it a leather like feel and trendy aesthetic.
- Stitch lines on this fabric are crafted with precision and exact symmetry highlighting the geometric details. Either side make it the perfect Recliner to lounge in.

# **Colour & Material**


SYNTHETIC LEATHER

Proportion











Bed

188.5cm

# 65

# goom interio



Width	Depth	Height	Seat Height
200.0	98.0	86.0	42.0
200.0	140.0	42.0	-



# Twogether

# Features

- Modern, minimalistic diwan cum bed suitable for urban lifestyles.
- System effortlessly pulls out rollers. Magnets keep a closed pull-out storage system in place.
- Large ledge for display items and 3 utility shelves for storing knick-knacks.
- Metal frame skeletal structure for durability.
- Twin drawer storage below the second mattress stows clutter away.

# **Colour & Material**

ENGINEERED WOOD



FABRIC







goom interio

## Measurements



Living Room / Sofa Bed

# **Diwan V2 Bed**

## Features

- The traditional and evergreen piece of furniture that has been a part of Indian homes for long, now with a touch of minimal design.
- Ideal for living spaces, guest rooms or other compact spaces, with the option of using it for seating or as bed.
- Comes with a box storage which can be accessed manually.



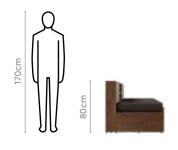
Colour	
	Dark Walnut

## Measurements

Diwan V2 Bed

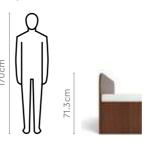



Proportion





Proportion





# for interio





203.6cm



• Designed like a Diwan but

with a L-shaped backrest for

placing along the corners of

• Can be paired with cabinets or study tables to create a

• Ideal for young kids and

elders likewise. Ample

the structure.

storage option underneath

compact, closed and private

Features

your home.

space.

Floyd V2 Bed

# 68

# for interio

# Oyster

# Features

- High-back sleek contemporary design that is compact and comfortable, apt for people of all age groups.
- Abrasion, wrinkle, and stainresistant Polyester fabric upholstery.
- Fits easily into small nooks of the house. Ideal for watching TV, reading etc.
- Comes with a manual push back mechanism to slide into a reclining position.



# Colour



# Measurements

All sizes in cm	Width	Depth	Height
Bed	95.8	203.6	73.6
Bedstead	92.0	200.0	34.9

# Floyd V2 Bed





Colour & Material
POLYESTER FABRIC

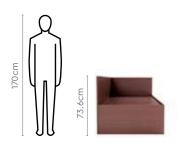


Measurements



93cm

Proportion





Proportion





# gory interio










goom interio

 Living Room / Recliner

### **Scout Pro**



#### Features

- Contemporary and classic recliner design upholstered in microfiber fabric, giving it a leather-like feel and trendy appearance.
- Two-seater with a console has generous space, ensuring there is plenty of room to move while sitting. As well as for placing your pillows, munchies, and remote controls.

#### In the set Scout Pro Sofa Set

2 Seater 1 Seater







#### Colour & Material

FABRIC LEATHER





Proportion





Measurements

3 Seater



204cm

#### Details







### *from interio*

1 Seater



87cm

2 Seater



#### 2 Seater with Mid Console



Revive

• Top grain soft leather

upholstery for high level of

• Motorised recline function

to provide smooth and

seamless experience.

• Additional cushions for

extra lumbar support.

Features

comfort.

72

### goom interio

Living Room / Recliner

# Stripe

#### Features

- Ideal accent piece that can be easily styled into
- Made of high quality leather with top grain
- Sectioned backrest



- your space.
- leather at touch points.
- with manual push-back mechanism to slide into reclining position.



#### **Colour & Material**

LEATHER



#### Measurements

All sizes in cm	Width	Depth	Height	Seat Height
1 Seater	96.0	92.0	100.0	50.0
2 Seater	157.0	92.0	100.0	50.0



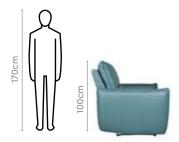
LEATHER





Measurements

#### Proportion



Details



Proportion





### goon interio







#### goom interio

### **Nelson**

#### Features

- · Power-controlled hugger mechanism reclining into any position with touch buttons near armrest for personalized comfort.
- Effortless and noiseless movement from upright to fully reclined. 90° to 160° angle within seconds.
- Stable base due to metal reclining mechanism which is powder-coated, ensuring robust support and longevity.
- Soft foam in seat and backrest, upholstered with superior finishing, in a cool to touch polyester fabric.
- Ergonomically designed with high backrest and head support for optimal spine relaxation.

Dark Blue

**Colour & Material** 

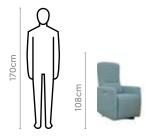




Measurements



Proportion





#### **Colour & Material**

POLYESTER FABRIC



#### Measurements

Details





00[

#### Proportion



# Tigris

#### Features

- Power-controlled hugger mechanism reclining into any position with touch buttons near armrest for personalized comfort.
- Effortless and noiseless movement from upright to fully reclined. 90° to 160° angle within seconds.
- Stable base due to metal reclining mechanism which is powder-coated, ensuring robust support and longevity.
- Soft foam in seat and backrest, upholstered with superior finishing, in a cool to touch polyester fabric.
- Ergonomically designed with high backrest and head support for optimal spine relaxation.

### goom interio





#### goom interio

### Clermont



#### Features

- Smooth and noiseless reclining mechanism which can be adjusted at any angle as per the requirement of the user. The maximum reclining inclination is 140 degrees.
- Composite leather upholstery, pure leather at touch points and synthetic leather at non touch points, making it highly durable, breathable, and aesthetically appealing.
- Rocking and swivel mechanism in one seater adds to the functionality.

Brown

Colour & Material

COMPOSITE LEATHER

Proportion

# 103c

89cm

Measurements

1 Seater

3 Seater



Details



Alantra

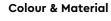
#### Features

- Composite leather upholstery with pure leather at touch points and synthetic leather at non touch points, making this sofa highly durable, breathable, and aesthetically appealing.
- Smooth and noiseless reclining mechanism which can be adjusted at any angle as per the requirement of the user.
- The maximum reclining inclination is 140 degrees.
- Rocking and swivel mechanism in one seater adds to the functionality.
- Embedded coffee table in the three-seater for Home Theatre experience.



#### Measurements





COMPOSITE LEATHER



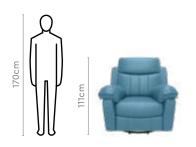









Proportion







### Goom interio



### goom interio

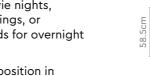
# **Solitaire**



#### Features

- The L-shaped sofa offers more seating than traditional sofas creating a comfortable social space.
- Recliners at both ends are great for movie nights, family gatherings, or makeshift beds for overnight guests.
- recliners relaxes the back and neck and eases tension.

#### Measurements



• Zero gravity position in




#### **Colour & Material**

#### FABRIC



Midnight Blue



### Features • Zero Wall mechanism, with

Mississippi

- power-controlled touch buttons near armrest to recline into any position.
- Effortless and noiseless movement from upright to fully reclined. 90° to 160° angle within seconds.
- Stable base due to metal reclining mechanism which is powder-coated, ensuring robust support and longevity.
- Soft foam in seat and backrest, upholstered with superior finishing, in a cool to touch polyester fabric.
- Ergonomically designed with high backrest and head support for optimal spine relaxation.

#### **Colour & Material**

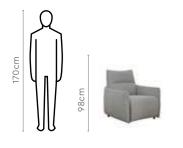
POLYESTER FABRIC



#### Measurements



#### Proportion





### for interio



### goom interio

### Sumo

#### Features

- · Contemporary design with elegant lines and recliner functionality across all units.
- Wide armrests, especially in the two-seater, with each end having adequate space to rest your arm as you hold a beverage or a small bowl of food.
- All units have generous seating, ensuring that there is plenty of room to move as you sit.
- S-spring suspension system built in the base frame for a bouncy feel.
- Comes with an integrated coffee table.

#### Measurements

FAB LEATHER

Proportion

### 1 Seater



91.5cm

3 Seater



91.5cm

Details



# Rhine V3

#### Features

- Smooth reclining mechanism for noiseless and effortless reclining at any angle.
- Store your favourite book or magazine in a convenient easy-to-reach side pocket for comfy reading.
- Synthetic leather upholstered, this durable exterior has a superior smooth finish with symmetrical stitching lines for enhanced aesthetics.
- A soft foam seat and conjugated fibre filler in both arms and backrest provide a relaxed cushioned feeling.
- Comes with an integrated coffee table and backrest.

#### **Colour & Material**

SYNTHETIC LEATHER / FAB LEATHER





#### Measurements

74.1cm

1 Seater 3 Seater

87cm



197cm






#### Proportion

























#### goom interio



2 Seater



97cm



157.5cm







Leisure

• Made with a pinewood

frame, this comfortable,

high back wing chair is

ideal for living rooms,

• S-spring webbing and

study, and lounge corners.

pocket spring in the seat

gives it a relaxing sink-in

Features

feeling.

82

### goom interio

### Laze

#### Features

- Minimalist aesthetic casual seating.
- Can be used for workspaces, dining areas, or as nook seating.
- Fabric upholstery with foam-padded seat and backrest.
- Legs made of MS pipe with black powder coating.



Measurements

# **Colour & Material**

FABRIC





Proportion








**Colour & Material** 

FABRIC

Blue



82cm





mannan an



Proportion



goom interio



Trapeza Easy Chair

# **Catalina Advance**



#### Features

- Regal looking wing chair with a high backrest and contemporary fabric upholstery that is not only cool to the skin but also versatile and stylish.
- makes it strong, durable and abrasion resistant, reducing the need for frequent furniture replacements.
- just regular dusting and occasional polishing to make
- Load bearing Sheesham legs giving you freedom to sit as you like without worrying

#### **Colour & Material**

#### FABRIC



- DURA-wood Sheesham frame
- Easy maintenance with it look brand new!
- about damage.

Details

Measurements

79cm





#### Features

• The eye-catching round chair is uniquely designed with bent plywood.

- The curved backrest with padded foam cradles the body for comfort seating.
- Strong, stable structure of Rubber Wood for creating enduring memories.
- High-gloss finish on wood gives it an extra classy look.



Measurements




66.5cm



59.0cm

Colour



Material FABRIC & WOOD









Creta

• Contemporary fabric

and stylish.

upholstery that is not only cool

to the skin, but also versatile

• The plush cushions let you sink

in, while enclosing wings give

you a place to rest your head.

this wing chair strong, durable,

reducing the need for frequent furniture replacements.

• Dura-wood Sheesham makes

and abrasion resistant,

• Easy maintenance with just regular dusting and occasional polishing to make it look brand

Features

### goom interio

### **Baron**

#### Features

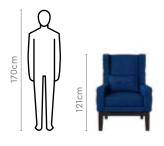
- · Abrasion, wrinkle, and stainresistant polyester fabric upholstery.
- Ergonomic design with a high backrest, soft foam seating, and loose cushion for enhanced comfort and lumbar support.
- Stylish ottoman that can be used as an extra seating, a footrest, or an additional serving surface.

















Details





#### **Colour & Material**

FABRIC

new!



WOOD



79cm



78cm

# Measurements



FABRIC

Colour & Material



goom interio







### goom interio

# Nicole

#### Features

- Versatile addition to any space, this chic design can be used as an extra seating or a serving surface area.
- Pair with sofa sets for a touch of casual seating, or elevate a wing chair with this pouf as a footstool.
- Solid wood frame with skinfriendly fabric upholstery that is low maintenance.

Measurements

#### **Colour & Material**



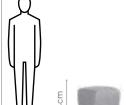


40cm


# /70cm 70cm

Measurements

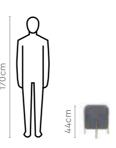
Proportion













# Altair

#### Features

- Chic and versatile addition to any space.
- Can be used as an extra seating or serving surface area.
- Pair with sofa sets for a touch of casual seating, or elevate a wing chair with this pouf as a footstool.
- Solid wood frame with skinfriendly fabric upholstery that is low maintenance.

#### **Colour & Material**

FABRIC

Light Grey





37cm



### goom interio

# Flip


#### Features

- Stylistic versatile addition to any space with its attractive design and nifty footprint.
- Pair it with wing chairs or add as a chic footstool, or put a couple of them together in a corner for a cosy reading nook.
- Solid wood frame with fab leather upholstery.
- Low maintenance and multiuse item.

#### **Colour & Material**

FAB LEATHER

Proportion



Measurements

68cm

#### Details





# Sitius

#### Features

- Multi-purpose trendy addition to any space that can be used as an extra seating or serving surface area.
- Pair with sofa sets for a touch of casual seating, or elevate a wing chair with this pouf as a footstool.
- Solid wood frame with skinfriendly fabric upholstery that is low maintenance.

#### **Colour & Material**

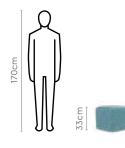
FABRIC



### Measurements



Proportion







for interio





• The Mito pouf is a versatile

and attractive piece of

furniture that combines

flexibility, comfort, and

• Light in weight, the Mito

as a footrest or a stool.

when you have guests.

Designed with minute

elegance to your living

can be easily moved from

room to room. Use the Mito

Also serves as an extra seat

detailing and sophistication,

the Mito is simple yet adds

functionality.

Mito

Features

•

92

### goom interio

# **Cubo Ottoman**

#### Features

- Sleek multi-functional design that can be used as an extra seating or serving surface area.
- Pair with sofa sets for a touch of casual seating, or elevate a wing chair with this pouf as a footstool.
- Recron sheet upholstery in an easy-to-style leatherette and cushioned with side foam.
- Solid pinewood frame and sturdy legs make it a durable addition to your home.

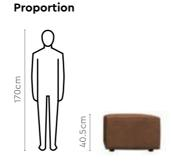
#### Measurements

#### LEATHERETTE

**Colour & Material** 







93

#### **Colour & Material**

#### LEATHERETTE

space.

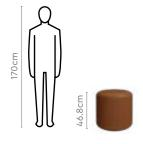


Measurements



51cm

Proportion







goom interio



### from interio

# Hexa Ottoman

#### Features

- Stylistic versatile addition to any space with its attractive design and nifty footprint.
- Pair it with wing chairs or add as a chic footstool, or put a couple of them together in a corner for a cosy reading nook.
- Solid wood frame with fab leather upholstery.
- Low maintenance and multiuse item.



#### Colour & Material

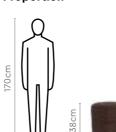
FAB LEATHER




Details



Proportion





# Pillar Ottoman

#### Features

- Chic multi-use addition to any space with its sleek design and nifty footprint.
- Solid Pinewood frame and sturdy legs.
- Low maintenance upholstery and puff-top foam seat.
- Pair it with wing chairs as a stylish footstool, or put a couple of them together in a corner for extra seating.



#### Colour & Material

LEATHERETTE

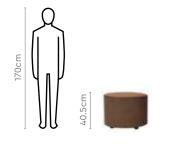


#### \_



Measurements

Proportion



goom interio







• Simple yet sleek design that

décor of your living space,

tit-bits like magazines and

the aesthetic of your room.

board games, and maintains

facilitates easy cleaning and

and blend well with your choice of sofas and couches.

• Easy access shelf neatly tucks away all your essential

• Smooth and neat finish

maintenance.

can complement the existing

Alice

Features

### Acura


#### Features

- Ultra-modern combination of wood and glass, specifically shaped and engineered to give it stability. Now, your drinks won't spill as easily in case of accidental tugs and yanks.
- The Wenge finish of the coffee table is done with utmost care, making it a posh addition to your space.
- Has multiple compartments to store books, magazines, or place decor items. A hidden compartment within can be used to store utility bills and keys.
- Good ground clearance enables easy cleaning.

#### Measurements

WOOD

Colour & Material



Wenge

59.4cm

#### Proportion





#### **Colour & Material**

WOOD



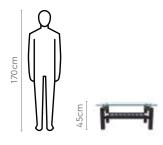
Measurements

65cm




100cm

Proportion









goom interio





120.2cm



• Rubber wood understructure

• MS sheet at the base, with a

laser-cut floral design, can

be used as a display shelf.

• Tapered legs with enhanced

with 12 mm tempered glass

### goom interio

# Caferia

#### Features

- Elegantly-designed coffee table with a distinctly modern appearance.
- The base material is made of fibreglass which has an added advantage of being rust-free.
- UV-cured stainless steel disc affixed to the understructure.



Measurements

All sizes in cm

Coffee Table

#### Measurements



W. Barrie



# FIBERGLASS Red

Black



Details





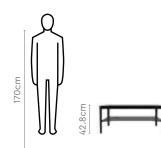
Walnut


**Colour & Material** 

WOOD

Proportion









Bloom

Features

top.

aesthetics.

98

### goom interio



Height	Depth	Width
42.0	57.0	124.0

• Modern enough to give an

edge, and subtle enough to

blend in seamlessly with a

opening, the drawer is free

of protruding handles giving

clearance for other furniture.

storage to accommodate a

variety of items and utilities.

• Drawer can be opened from

both ends, eliminating the need for awkward shuffling or reaching across the table.

• Unlike wood, the fuss-free glass top makes it easy to wipe away any spills without causing any damage to the

Wenge

aesthetics.

**Colour & Material** 

WOOD

variety of décor schemes.

• Crafted with a notch for

• Comes with a three-level

100

Measurements

41.1cm

#### goom interio

# Gayle

#### Features

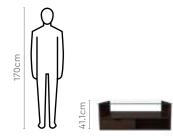
- Sleek, modern design that adds a modish touch to your living space.
- UV-cured stainless steel disc holds the top and understructure together, ensuring a clean, durable bond and balanced core that doesn't topple easily.
- Made from fibreglass, there is no worry of rust or decay, making it a good choice for the long term.







Proportion







Colour & Material



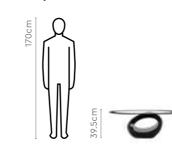








Proportion





Dual

Features



Oval

# Meraki

#### Features

- Rectangular contemporary unit in a solid finish that can pair well with the rest of your furniture, regardless of the style of your home.
- Added storage with two open shelves, a closed wide shelf with a white cover, and a big closed shelf.
- Due to the knockdown construction, it is easy to assemble and disassemble.
- Easy-to-access storage, with shelves that are accessible from both sides.



#### **Colour & Material**

ENGINEERED WOOD





60cm

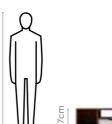
Details





Brown & Beige
























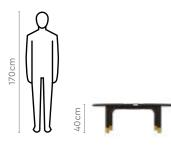
Features

WOOD

Knockdown construction

**Colour & Material** 

with decorative legs and Sheesham frame.









10.00















120cm



Pair with



Meraki Corner Table  $\rightarrow$  Pg 133

### goom interio

**DURH** Range of solid wood products

# Splenda

#### Features

- Simple is better. It is especially true for this table which stands out due to its simplicity, making for a pleasant addition.
- There is nothing more fitting than a coffee table in a cappuccino colour. It catches the eye in any space.
- Rubber wood is not only a good-looking option, but also an intelligent one. It has a high resistance to termites and molds, which prolongs the table's
- The strength of a table is dictated by its frame. The strong wood frame of this table allows it to withstand rough usage.



RUBBER WOOD

**Colour & Material** 



Cappuccino



Proportion

Details



# lifespan.













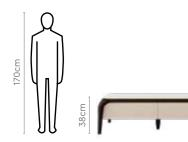


#### **Colour & Material**

SHEESHAM WOOD



#### Proportion







In this set **Opulent Sofa** →Pg26



Pair with **Opulent Media Unit**  $\rightarrow$  Pg 153



# **Opulent Plus**

#### Features

- Sturdy Shesham wood frame, solid wooden legs, and tempered glass top.
- Luxurious aesthetic that is neatly lined with the form and shape of the table.
- Versatile glass top in a neutral colour and contrasting darker legs in walnut shade.
- Easy to maintain, with ground clearance for cleaning.
- 2 additional drawers that let you keep small accessories handy.





70.0cm

#### 131.0cm

Measurements

105







### goom interio

# Skyline

#### Features

- Made of durable toughened glass, it flaunts a robust structure with a load bearing capacity of 40 kgs.
- Inspired by a love for simplicity and the orient, this beautiful piece comes with a side display niche as well as with open storage.
- With its smooth and neat finish, the Skyline Coffee Table is easy to clean and requires low maintenance.
- Due to the knockdown construction, it's easy to assemble and disassemble.

#### Measurements

Coffee Table (Large)



#### 90cm

Corner Table



60cm

Details



Victoria

#### Features

- Vintage era inspired colour and design, with curved legs and a walnut finish, that adds a classic charm to the space.
- Made of high-density plywood and a rubber wood underframe, this clean design free of unnecessary details makes it easy to maintain.
- 24mm thick surface that can support up to 50 kgs.



#### **Colour & Material**

PLYWOOD + RUBBERWOOD





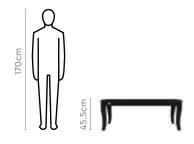
60cm

Measurements



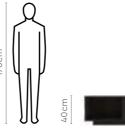
120cm

Proportion



Details







ENGINEERED WOOD

Colour & Material



Black





goom interio







### goom interio

### Osaka

#### Features

- Great design meets top functionality with high load bearing capacity of 40 kgs.
- Inspired by a love for simplicity and the orient, this beautiful piece comes with large dual access open storage and a side display niche.
- Body panels are made of 1.8 cm thick prelaminated engineered wood, making it sturdy, durable, and a great choice for a living room.



#### Measurements

Coffee Table (Large)



#### Coffee Table (Small)



80cm

Details



Harmony

#### Features

- High load-bearing capacity of 40 kgs without compromise on design aesthetics.
- Minimalistic design with a combination of closed and open storage.
- Body panels are made of 1.8 cm thick prelaminated engineered wood, making it sturdy and durable.
- Lamination cover is treated by a process of Melamine Impregnation, giving it superior abrasion and stain resistance.
- Superlative quality hardware used, making it a long-lasting addition to your space.

#### **Colour & Material**

ENGINEERED WOOD





Measurements



60cm Coffee Table (Small)





60cm



























#### ENGINEERED WOOD

Colour & Material

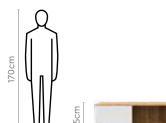












Proportion



### goom interio





# Alita Pro

#### Features

- Geometric shape in two-tone brown and beige shade for a warm and earthy feel.
- Concealed storage with swivel mechanism for easy accessibility.
- Sleek and spacious but not as bulky.
- Consists of two layers of open and closed storage for more display and use options.
- Light weight for mobility.



goom interio

#### Colour & Material



Walnut + Beige



50cm



# Flicker

#### Features

- Symmetrical curved design at top and side.
- Made of Sheesham wood and standalone construction.



#### **Colour & Material**

SHEESHAM WOOD

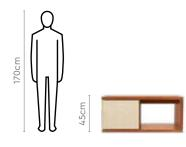


#### Measurements

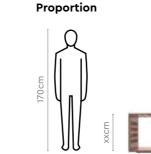


44.5cm

Proportion









grow interio







• Can up the style quotient of

• Versatile large span design

• High gloss finish coupled

• Open niche in a wooden

with stainless steel legs.

finish for added utility, such

as for additional storage or

in a neutral colour that can be styled with ease.

any space it is in.

• Contemporary and premium aesthetic.

Accord

Features


112

#### goom interio

### Discus

#### Features

- Uniquely-designed circular coffee table with a movable top.
- Storage space available to keep belongings clean and tidy.
- Soft closing mechanism of the circular portion ensures no finger pinching.
- Circular base enables easy movement and no sharp edges.
- The white engineered wood base with walnut veneer top, complements both light and dark coloured décor.



#### **Colour & Material**

display units.



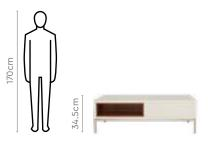


#### Measurements



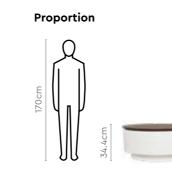






Details





Details





#### goom interio

### Liva

#### Features

- The Liva tabletop of tinted, toughened glass lends elegance and sophistication to any living setting.
- The elegantly curved legs, crafted from Sheesham wood, make cleaning underneath a breeze. The bottom shelf is easily accessible and offers spacious storage space.
- Rounded edges of the tabletop make it safe for kids. Legs are fitted with PVC bushes for easy, scratch-free movement.



#### **Colour & Material**

Proportion

SHEESHAM WOOD AND GLASS



Brown



Measurements

60cm



Details



### Tuxedo

#### Features

- Coffee and corner table pairing, with a unique design of the metal collar smartly flowing along the circular wooden top, which inspired the name Tuxedo.
- Understructure of 4 cylindrical metal rods connected with cross member support gives it a sturdy yet lightweight base, while enabling easy cleaning and addition to compact and large spaces alike.
- Minimal but classy design with sleek metal legs with a black powder-coated finish.
- Engineered wood top with Oak Veneer in natural wood shade, and metal collar powder-coated in matt black.

#### **Colour & Material**

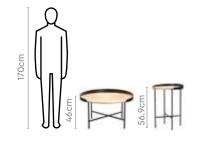
ENGINEERED WOOD



POWDER COATED METAL



Proportion





#### Measurements

80cm


Coffee Table

#### Corner Table





#### Details

















### goom interio

### Diante


#### Features

- Concealed, spacious dual drawer that slides both ways for easy access on either side.
- Tabletop and drawer panel have similar marble finishes creating a near-monolithic look.
- The sturdy rectangular design with a stone finish provides contrast and balance to any living space.



#### Colour & Material

ENGINEERED WOOD



Afyon & Black Ink



Details

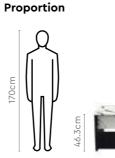














# Davy

#### Features

- A sleek table with generous storage space suitable for various storage needs.
- Storage shelves on each end complement the central display space with toughened glass on top.
- The slender, matte black swagged legs taper downwards and add a playful, but elegant touch.



#### **Colour & Material**





60cm

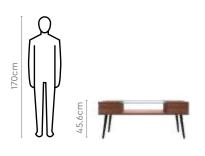





Pair with Davy  $\rightarrow$  Pg 148

Corner Table

Proportion







### goom interio





• Asymmetry is at play in

• The storage space

a décor space.

build memories.

**Colour & Material** 

ENGINEERED WOOD

Silver Oak &

Pebble Stone

comprises a deep,

this modern design with

curvaceous overhangs.

open shelf, a concealed, two-way drawer that

slides lengthwise, and

• Durable, sturdy structure designed to last long and

Lean

Features

118

### goom interio

### Nefer

#### Features

- Inspired by the beauty of marble vases, this black-tinted tabletop harmoniously binds with the understructure in a marble finish.
- The bold use of curves creates aesthetic spaces for display and open storage.
- Durable, toughened glass tabletop supported by high-quality craftsmanship built to last.



#### Colour & Material

GLASS & ENGINEERED WOOD



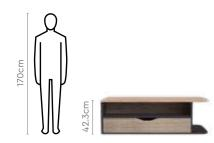
60cm



Details

Measurements

59.5cm



Proportion

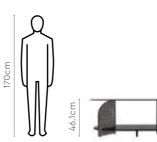






Black Ink & Greystone Dark

Details









120cm













goom interio





Pair with

 $\rightarrow$  Pg 146

Nefer **Corner Table** 





Ontar

• The timeless beauty of

• The luxurious-looking

casual family dining.

• Castors facilitate easy

living space.

storing books.

movement around the

• An open shelf, parted along the length creates space for

white marble meets today's

need for high functionality.

tabletop is large enough for party snack times and

Features

120

### goom interio

Silv


#### Features

- The brown-tinted tabletop made of toughened glass aesthetically overhangs a niche shelf creating a tiered look.
- The bottom structure flaunts ample storage with concealed drawers and display spaces on both sides.
- Strong, sturdy body with Cinnamon Wood finish adds durability and warmth.



#### **Colour & Material**

ENGINEERED WOOD



Afyon & Black Ink



#### Measurements



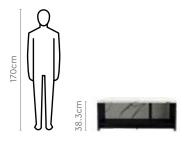


92.5cm

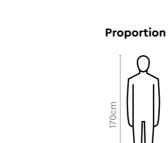




Proportion











#### Measurements

ENGINEERED WOOD

Colour & Material







Goom interio






Pair with

 $\rightarrow$  Pg 147







• Aesthetically designed

optimal organization.

display space, special

shelf storage for items

• Clear, toughened glass

Cinnamon panels.

accentuates the warm

used regularly, and a dual

drawer that slides open on

• Storage comprises a generous open niche,

both sides.

with practical features for

EOS

Features

122

### goom interio

### Luna

#### Features

- A minimalistic design with a harmonious play of gentle curves, arcs, and open shelves.
- Eye-catching marblepatterned tabletop in highgloss finish which is easy to maintain.
- Body panels are made of strong high-quality wood that is durable and grows more beautiful with age.



#### Measurements





Details





#### Colour & Material

ENGINEERED WOOD



#### Measurements

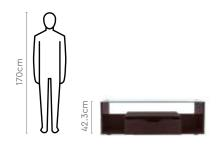



120cm





Proportion







Proportion

ENGINEERED WOOD





54cm



### goom interio







Pair with

→Pg150

Luna **Corner Table** 





Travit

• A unique blend of

geometrically split

shelves contrasted

and ivory finishes.

craftsmanship to

last long.

• The minimalistic design

with warm, wood-grain

inserts into any context

and is built with quality

Features

124

### goom interio

### Reson

#### Features

- Using the design principle of repetition, Reson combines the elements of wood and metal and the playful use of curves.
- Generous open storage space with an asymmetrical bottom shelf adds to the aesthetics.
- Fine craftsmanship with a sturdy structure and elegant finishes in warm, wood grain and black ink.



#### Colour & Material

ENGINEERED WOOD





Details

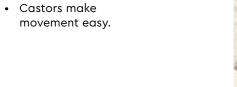




#### Noce Versailles & Black Ink







#### Colour & Material

ENGINEERED WOOD



#### Measurements

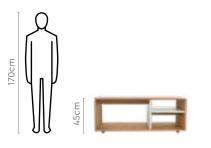


60cm





Proportion








110cm



Proportion







#### 125







Pair with

→Pg143

Reson **Corner Table** 





• Gracia beautifully blends the

grace of black marble with

captivating wood patterns,

in a striking high gloss finish

that is easy to maintain.

linear with plenty of shelf

accessible on three sides.

• The corner complementary

unit hypes up the overall appeal of your living space.

• Built with meticulous craftsmanship to create a lasting impression and forge

storage space. A shelf each is

• The design is sleek and

Gracia

Features


126

### goom interio

# Transpose V2


#### Features

- A coffee table that can transform into a dining/ study table.
- The top panel mounted with table lift-up mechanism allows it to convert into a multipurpose table.
- Tested locking mechanism keeps the tabletop secure in lifted position.

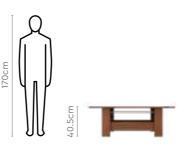


ENGINEERED WOOD





Proportion



#### **Colour & Material**

memories.

ENGINEERED WOOD



#### Measurements



130cm



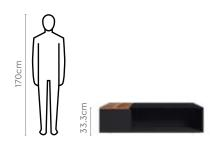
Pair with Gracia Corner Table




→Pg151



Proportion





Colour & Material







Details





### Vesta



#### Features

- The tabletop of tinted, toughened glass lends elegance and sophistication to any living setting.
- The curved wooden edges softly define both ends and act as a safeguard for kids.
- High functionality with two level display space, open shelf, and closed storage.
- Stainless steel legs add elevation for easy cleaning.

#### Measurements



45cm



#### Colour & Material

ENGINEERED WOOD



Larch

#### Features

- The Larch is a stylish, round coffee table with elegantly designed tapering legs supporting a tabletop of tinted toughened glass.
- The round design softens the look of any living space and allows the table to fit well in tight spaces. The absence of corners makes it safe for families with small kids.
- The understructure is made of strong Sheesham wood that is easy to clean and has lasting beauty.



#### **Colour & Material**

SHEESHAM WOOD AND GLASS



#### Measurements



Proportion





goom interio







# Harmony

#### Features

- High load-bearing capacity without compromise on design aesthetics.
- Minimalistic design with a combination of closed and open storage.
- Body panels are made of 1.8 cm thick prelaminated engineered wood, making it sturdy and durable.
- Lamination cover is treated by a process of Melamine Impregnation, giving it superior abrasion and stain resistance.
- Superlative quality hardware used, making it a long-lasting addition to your space.



goom interio

#### **Colour & Material**

ENGINEERED WOOD



#### Measurements



#### Colour & Material

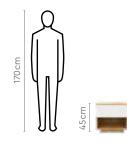
ENGINEERED WOOD





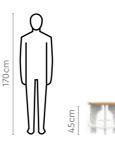
50cm

#### Proportion










Details



### Osaka

#### Features

- Great design meets top functionality with high load bearing capacity of 40 kgs.
- Inspired by a love for simplicity and the orient, this beautiful piece comes with large dual access open storage and a side display niche.
- Body panels are made of 1.8 cm thick prelaminated engineered wood, making it sturdy, durable, and a great choice for a living room.







Edward

Features

spaces.

132

### goom interio

# Meraki

#### Features

- Creative geometric shape is an ode to the principle of harmony which greatly influences the minimalistic design of the piece.
- Soothing warm shade of the table blends well in different décor themes seamlessly.
- Solid make and excellent design.
- Its knockdown construction makes it easy to assemble and disassemble.
- Requires low maintenance and is easy to clean.



#### 60cm







#### **Colour & Material**

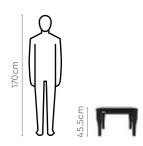
RUBBER WOOD + PLYWOOD



Measurements



Proportion



# Details

Pair with

Victoria Coffee Table →Pg106

















Meraki Coffee Table

 $\rightarrow$  Pg103



Colour & Material























# Splenda

#### Features

- A modern design, this hip corner table easily blends in with different types of furniture.
- Natural solid wood strength from the rubber wood understructure that is robust and looks good.
- Designed with a surface area to accommodate everything from trays of coffee to stacks of magazines.
- Engineered wood table top averse to scratches with a glossy finish all over.
- Maintenance requires little effort, use a wet cloth to wipe the table clean.

#### **Colour & Material**

RUBBERWOOD + ENGINEERED WOOD







44.95cm

53cm

### Vegas

#### Features

goom interio

- Made with precision in urban design, the Vegas corner table is a piece of art that can make any space come alive.
- Its bright colour will enliven any interior. Place it amongst monotones or other brightlycoloured furniture.
- Fibreglass reinforced plastic is used to make the base material, giving it a luxurious smooth finish.
- Tempered glass top is stronger and more durable than regular glass, making it a safer choice for interiors.
- Small size doesn't always mean small strength. This petite table can withstand a weight of up to 20 kgs.

Red

Black

Colour & Material

FIBREGLASS

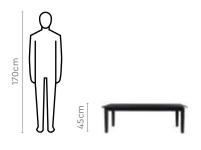




Measurements

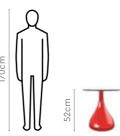
45cm

Proportion











135













### goom interio

# Discoid

#### Features

- Inspired by the 4-legged alien character with interesting leg design detail making it appear disconnected.
- Powder-coated metal legs with walnut finish top.
- Designed to offer multiutility function on the lips of the 4 sleek legs, like to hang umbrellas or bags, making it a useful item in living spaces.

#### Colour & Material

#### Measurements

WOOD + METAL



Walnut



Proportion



#### Features

Allan

- Tall, dark, and handsomelooking corner table with sleek tripod metal legs and a disc-shaped metal top.
- Ideal beside a sofa for easy access and less ground space, making it a good fit for corners as well.
- Legs have small bushes at the base to prevent floor damage.
- Being a neutral shade (black), it is easy to style with any décor or aesthetic.



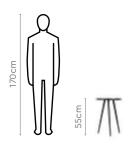
#### **Colour & Material**

MILD STEEL

Matt Black



Proportion











Measurements







### goom interio

## Troika

#### Features

- Troika, which means a team of 3 working together, was the name inspired by the functionality of the tripod legs that join together to support the top.
- Available in two heights and table top widths, that can be used individually or nestled together.
- Legs and top circumference made from metal with black powder coating, and engineered wood with Oak veneer table top, gives it a sleek and contemporary aesthetic.
- Easy to pair with existing interiors in a space and useful for a variety of functions.

Oak Veneer

Black

#### Colour & Material

#### ENGINEERED WOOD

#### Measurements

#### Corner Table (Large)

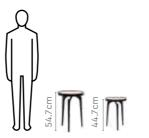
# 52.4cm



POWDER COATED METAL



#### Details



### Emma

#### Features

- Inspired by its versatility, universal appeal, and calming tones, the name "Emma" was given to this lightweight corner table.
- Being a lightweight item, it is easy to relocate and style in a space as needed.
- Also includes a small drawer to keep knickknacks like catalogues, notepads, stationeries etc. for an added utility.

#### **Colour & Material**

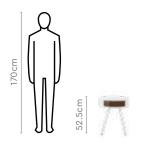
#### WOOD





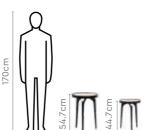
Measurements

Proportion









Proportion








Corner Table (Small)





Skyline

• Designed for the modern

• Tabletop of durable, toughened glass with a

digitally back-printed

sleek, modern look.

• A strong, knockdown construction built for

longevity.

Skyline pattern creates a

minimalist with a need for

handy, compartmentalized

Features

storage.

140

### goom interio

### Bloom

#### Features

- Bloom combines the cleancut visual appeal of a square design and a sleek, strong ebony understructure with curvaceous elements.
- The black unit takes up less space and works well with most interiors acting as a contrast with other furniture.
- Open storage made of powder-coated MS sheet with laser-cut floral pattern inscription.



#### Colour & Material

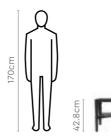
Black

50cm



# WOOD

Proportion



#### Colour & Material

ENGINEERED WOOD



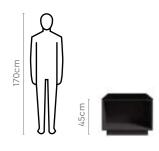


60cm

60cm




Proportion

















goom interio





• The Travit corner table is a

sophisticated blend of splits

and contrasts designed to

give your living space an

open, airy feel and allow

illumination to freely flow.

Royal Ivory finishes create a

modern and contemporary

mood. The visible wood

grain adds to the overall

• Castors enable quick-shift

and wall-park movements

to make creative layouts

with great ease.

**Colour & Material** 

ENGINEERED WOOD

Remini

Walnut

serenity.

• The Remini Walnut and

Travit

Features

142

### goom interio

68.5

# Reson

### Features

- The Reson corner table combines wood and metal, utilizing the design principle of repetition.
- Curves and open storage space are complemented by elegant finishes in warm, wood grain and black ink.
- The asymmetrical bottom shelf for displaying décor enhances the aesthetic appeal.
- Reson's robust structure and vertex-free design makes it perfect for compact spaces between sofas or as a corner unit.

Measurements

ENGINEERED WOOD

Colour & Material



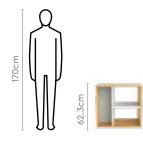
Noce Versailles & Black Ink



59.7cm



Proportion





45cm

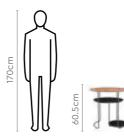
Details

Pair with Travit **Coffee Table**  $\rightarrow$  Pg 124

60cm



Proportion



Details









Pair with

Reson Coffee Table →Pg125





• The Lean corner table's

modern design features

a curvaceous overhang that creates captivating

• The unit with shelf storage

features a durable and

remaining highly portable.

optimal height make it easy

Pebble Stone and Silver Oak

Silver Oak &

Pebble Stone

The Lean's overhang and

robust structure while

to work on a laptop.

• The chic combination of

finishes with wood grain

complement any interior.

**Colour & Material** 

ENGINEERED WOOD

Lean

asymmetry.

Features

144

### goom interio

24.7 A.8

# EOS

### Features

- The EOS corner table is artistically designed to pleasantly let the light in.
- The niche at the bottom is highlighted by a wood backdrop and can be used to display décor items.
- Clear, toughened glass accentuates the warm Cinnamon panels that exude warmth and tranquillity.
- With its square-shaped design, the EOS corner table works well in compact spaces, giving a more open and illuminated look.

Measurements



### 45cm



Details





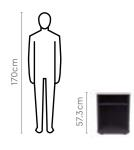
44.5cm

Details





Proportion





# Measurements

47.5cm



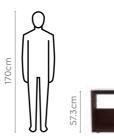


Cinnamon

Colour & Material

ENGINEERED WOOD















Pair with EOS Coffee Table

 $\rightarrow$  Pg 122



# goom interio

# Silv

### Features

- The Silv corner table is elegant, with a browntinted glass tabletop and open shelves that let light pass through gracefully.
- Sturdy and built to last, the rubber gaskets on legs ensure scratchfree movement when rearranging layout.
- The corner table can be wall-parked or arranged adjacent to the sofa sides.
- The Cinnamon wood finish adds warmth to your living space.

### Measurements



Details





### **Colour & Material**

**GLASS & ENGINEERED WOOD** 



Proportion

### Black Ink & Greystone Dark

Measurements



33cm






### Pair with Nefer

**Coffee Table** →Pg119



Details







# Nefer

### Features

- The Nefer corner table makes a captivating statement with its blacktinted tabletop, elegantly curved design, and stunning marble finish.
- The combination of curved lines and spacious storage enhances its visual appeal.
- The toughened glass tabletop and fine-quality craftsmanship ensures durability.
- Inspired by the beauty of marble vases, the Nefer will be the centre of attraction in any living room setting.



### Colour & Material

ENGINEERED WOOD



Proportion


















Pair with Silv Coffee Table

→Pg121





### goom interio

# Ontar

### Features

- The Ontar corner table instantly captivates the eye, boasting a stunning white marble pattern in a glossy finish.
- The strong and square corner table is made with excellent craftsmanship and is built for longevity. Castors facilitate easy movement.
- The open shelf can be used as a display space or for storing books.
- The timeless marble finish makes this corner table an ever-trendy addition to any living space.

Measurements

Colour & Material

Proportion

Afyon & Black Ink





Details



# Davy

### Features

- The Davy is a stylish corner table with a toughened glass tabletop, display space, and shelf storage.
- The Cincinnati Walnut finish with its warm wood patterns adds a touch of charm.
- The distinctive box-shaped design is complemented by the tapered legs with a sleek matte black finish, creating a sleek silhouette.
- Easy to move around, the • Davy is an aesthetically pleasing addition to your living space.



### **Colour & Material**

ENGINEERED WOOD



# Cincinnati Walnut



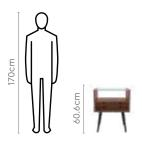
45.5cm

45.5cm




















45.5cm



Pair with

Ontar Coffee Table →Pg120







### goom interio

# Gracia


### Features

- The Gracia corner table has a glossy finish that highlights the beautiful grain patterns of wood, creating an elegant and warm appearance.
- Aesthetically designed with two open shelves and a slim, vertical shelf with a black backdrop for displaying décor.
- Superior quality craftsmanship that will withstand the test of time. The table can be wall-parked or positioned adjacent to a sofa.

### Measurements

Colour & Material

Proportion





Details



# Luna

### Features

- The Luna is a rectangular corner table with gentle curves, arcs, open shelves, and graceful crescent legs.
- The marble-patterned tabletop with a glossy finish is easy to clean and maintain.
- The two open storage shelves provide convenient access to items.
- Body panels are made of durable, high-quality wood.
- The sophisticated design elevates the overall elegance of your living space.

### **Colour & Material**

ENGINEERED WOOD



Gordion & Palau Teak

### Measurements

Details



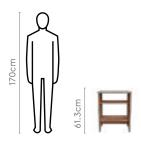


40cm

Pair with	
Luna Coffee Table	
→Pg123	r



























60cm

Pair with Gracia

Coffee Table →Pg126







Cache

• Elegance and simplicity blend in the Cache design

and solid grey panels.

organised storage for

clothes, towels, linen,

or tablecloths.

or dining areas.

for easy, thorough

ground cleaning.

• Spacious drawers provide

• The 5-drawer chest is ideal

• Black angular legs allow

for bedrooms, living rooms,

with its wood grain finish

Features

# goom interio

# Opulent

### Features

- Luxurious aesthetic with clean-lined form and shape of the unit.
- Sturdy Sheesham wood frame and legs, along with a tempered glass top.
- Easy to maintain, with ground clearance for cleaning.
- Versatile glass top in a neutral colour and contrasting darker legs in walnut shade.
- Comes equipped with three big drawers for additional storage.

### Colour & Material

Beige

SHEESHAM WOOD + ENGINEERED WOOD

Proportion

Measurements



Details



Pair with

Opulent Coffee Table →Pg104





Colour

Grey & Walnut

Material ENGINEERED WOOD





Proportion











goom interio

















Flicker

• Carcass made of Sheesham

• Can accommodate up to a

• Decorative shutter with

aesthetic appeal.

• A mix of open and

carvings enhance the

concealed storage for

your storage needs.

wood and open towers for

Features

display.

45 inch TV.

154

# goom interio

# Celestine

### Features

- Constructed with engineered wood, the Celestine wall unit is not only stronger but also has a natural resistance to decay.
- Smooth and neat finish makes it easy to clean and maintain, and can accommodate upto 45 inch flat TV screen.
- Owing to its knockdown construction, this sleek sideboard is quite easy to assemble and disassemble.
- It comes with two storage spaces at the bottom.

# Measurements

### Colour & Material

ENGINEERED WOOD

Proportion



# & Light Brown





Details

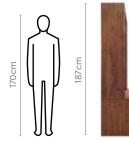


### **Colour & Material**

### SHEESHAM WOOD













Pair with Flicker Coffee Table

→Pg111

45cm

Measurements

29cm

58cm

116cm

180cm



















# **Meraki Series**



### Features

- Perfect home for media essentials in the PLT make of the Meraki Display Unit.
- Cleverly designed with a curved detail at the lower rear side to account for wall skirting.
- Premium laminate finish rounds out the elegant look of this display unit, making a great match for traditional and modern décor styles.
- Closed shelves of the display unit are a stylish solution to storage problems, ideal to organize books or movie collections.
- Create the whole Meraki Entertainment Unit by adding the Meraki TV Unit and Bookcase.

### **Colour & Material**

ENGINEERED WOOD



### Meraki Series Display Unit Set



Media Unit

Coffee

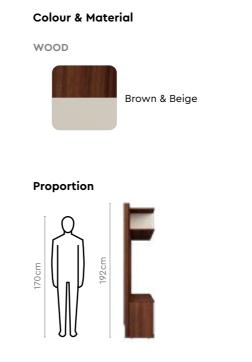
Table

→Pg103



### Pair with Meraki








Details



### Proportion





Media Unit

Details









Measurements





180.4cm

Features

• Durable Media unit made

excellent fit and finish,

in a classic design with

contemporary aesthetics. • Economical solution for

compact as well as large

living rooms.

**Colour & Material** 

ENGINEERED WOOD

Cherry Shade

• All carcass panels are

metal handles, and

made of PLT, fitted with

Hettich overlay hinges,

tempered glass shutters.

from quality materials with

**Display Expo Large** 

Measurements

40cm

### goom interio

# **Display Expo Small**

### Features

- Durable media unit made from quality materials with excellent fit and finish, in a classic design with contemporary aesthetics.
- Perfect solution for compact as well as large living rooms.
- All carcass panels are made of PLT, fitted with Hettich overlay hinges, metal handles, and tempered glass shutters.



### Colour & Material

ENGINEERED WOOD



Cherry Shade



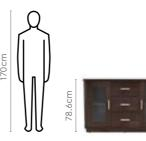






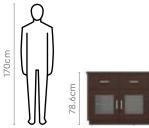








Proportion











. .

and a state of









120cm







**Display Media Unit 1** 

# **Display Media Unit 2**

### Features

- Classic design media unit with contemporary aesthetics made from quality materials, and with excellent fit and finish.
- Durable and economical ٠ solution for compact as well as large living rooms.
- All carcass panels are made of PLT, fitted with Hettich overlay hinges, metal handles, and tempered glass shutters.



### **Colour & Material**

ENGINEERED WOOD



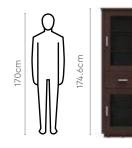


40cm 59cm

Measurements



Proportion







### Features

- Contemporary media unit in a classic design, made from durable materials with excellent fit and finish.
- Value for money solution for compact as well as large living rooms.
- All carcass panels are made of PLT, fitted with Hettich overlay hinges, metal handles, and tempered glass shutters.

### **Colour & Material**

ENGINEERED WOOD



### Measurements



Proportion



Details















# goom interio

# Chamber

### Features

- Durable contemporary design with effective wire management at the centre.
- Six deep drawers for storage on roller slides for smooth movement.
- Open and concealed spaces for display options.
- Has the provision to display the TV on the wall or on the panel.
- Ideal for larger spaces.



### **Colour & Material**

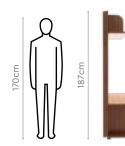
ENGINEERED WOOD



Walnut



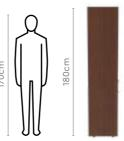
### Proportion



















162

# Sparkle

### Features

- Durable contemporary design with excellent fit and finish, and minimal yet lavish aesthetic.
- Effective wire management at the centre, and transparent glass shutters with hinges.
- One deep drawer on roller sides for additional storage, plus open and concealed spaces for multi-use display options.
- Wide view angle for better TV viewing from the corner.
- Ideal for compact spaces.

### **Colour & Material**

ENGINEERED WOOD





40cm

135cm









# goom interio

22222

# Sienna

### Features

- Affordable without compromising on design and build quality.
- Minimal design with contemporary aesthetics.
- Thoughtfully-designed proportions, a compact solution for urban homes.
- Warm wood finish with warm grey laminate, adding to the classic feel.
- Set consists of a TV unit, display unit, media unit, and a shoe cabinet, thus offering a complete living room solution in an economical package.

### **Colour & Material**

WOOD

Cinnamon & Warm Grey

### Sienna Series Display Unit Set





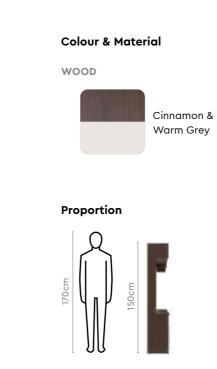
TV Unit



Shoe Cabin



Media Unit





Details



# Proportion



Media Unit



Details



### grow interio









# Alessa

### Features

- Home entertainment centre ideal for urban homes with a taste for finer things in life, with the promise of Godrej quality and durability.
- A neo-modernistic product range that truly stands apart, and breaks the modernism trend of straight edges and sharp lines.
- Wide and with a large surface and storage space, the smooth curves project a feeling of a luxurious unit.
- Can accommodate a TV up to 70 inches.
- Unlimited combinations with all the units.

### **Colour & Material**

ENGINEERED WOOD





### In the set

### Alessa Series Display Unit Set

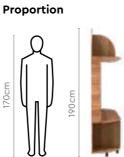
TV Unit





### Media Unit







Details

Measurements



Proportion



Measurements



45cm

### Details





Display Unit

45cm



91.8cm





# for interio

# Osiris

### Features

- All-in-one solution, as a media unit plus display unit with concealed and open storage.
- Minimal design and eyecatching details that are timeless, adaptable, and elegant.
- Sleek gold finish legs and sturdy structure.
- High quality LED lights create transcendent lighting, which amplifies the beauty of showpieces and display items.
- High quality hardware and toughened glass.



### **Colour & Material**

ENGINEERED WOOD



### Osiris Series Display Unit Set





Display Unit



Media Unit



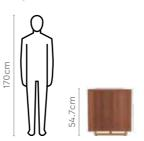


Measurements

Details



### Proportion



Media Unit



47cm

### Details





Display Unit



240.2cm







180.2cm

# for interio

# Senate

### Features

- Contemporary home entertainment range in a symmetric design, balanced well with material finishes and thoughtfully placed lights.
- The wooden finish and warm white PVC foil shutters add to the aesthetics of a stylish living room set up, consisting of a TV unit, display unit, and a media unit.
- The sturdy TV unit offers concealed wire management that can fit up to a 65-inch TV.
- The media unit is a perfect solution for clean, minimal aesthetics, with 1800mm surface length with fussfree wire management and push to open drawers.
- High-quality hardware used for hinges, ball slides, cam fasteners, dowels, levellers, making it a durable addition to your home.

### Colour & Material







### Senate Series Display Unit Set





TV Unit

Media Unit

Display Unit

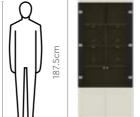


Colour & Material

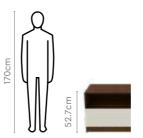


Measurements

TV Unit









Media Unit

Details



# gory interio

180cm

Display Unit









### goom interio

# Europa

### Features

- Home entertainment centre designed to cater to the refined aesthetics of urban homes, with the promise of Godrej quality and durability.
- Add minimal, contemporary aesthetics that combine simple forms that blend into both modern and traditional homes.
- The media unit offers an optimum viewing angle, has a wire management provision, and with its elevated height, gives better access and more storage space.
- Display unit and TV unit have high quality hardware, and come with versatile multi-use open displays and concealed storage.

### Colour & Material

ENGINEERED WOOD



Display Unit

### Europa Series Display Unit Set

TV Unit



### Media Unit











Measurements

Details



Proportion



67.

Media Unit

48.6cm

Details



# goom interio

### Display Unit







150cm





150.4cm





### Available in 600 locations in India.

North: Delhi, Chandigarh, NCR, Lucknow South: Chennai, Bengaluru, Hyderabad, Kochi West: Mumbai, Ahmedabad, Bhopal, Pune East: Kolkata, Bhubaneswar, Guwahati, Patna

**Godrej & Boyce Mfg. Co. Ltd.** Godrej Interio, Pirojshanagar, Vikhroli (W), Mumbai 400 079

Toll Free Number: 1800–209–5511 Email: sales@godrej.com Website: www.godrejinterio.com

**B2CHMERNGECOCT23** 

# godrejinterio.com

Follow us on /godrejinterio





The GREENGUARD Certification Program gives assurance that products designed for use in indoor spaces meet strict chemical emission limits, which create healthier interiors. The certification qualifies for LEED credits and IGBC credits.

/my interio
talk green.
walk green.

An initiative by Godrej Interio, the first Indian furniture company with GREENGUARD certified products.





TRA Research India's Most Desired Brand 2021 Furniture Category

**TRA Research** India's Most Trusted Brand 2022 *Furniture Category* 



Franchise India Retail Brand of the Year 2022 Speciality/Furniture Retail Category



Marksmen Daily Most Preferred Brand 2022



Marksmen Daily Brand Of The Year 2023 – 2024

In keeping with the Godrej policy of continuous development and improvement, the design, dimension and specification may be updated without prior notice or obligations. Form, Colour and Finish of product in this document are representative of design intent and may vary from actual. Colour options depicted in this catalogue are as close to what modern printing processes allow. All dimensions are in 'cm' and are subject to commercial tolerance. Our products are meant for indoor use only.