

MATTRESSES THAT PUT COMFORT FIRST



Mattress Catalogue

One should never underestimate the power of a peaceful, comfortable sleep in ensuring that your day fulfills its potential. This is why, every Godrej Interio mattress is engineered with an expert combination of world-class material and high-grade science. Combine that with pleasing aesthetics and it's easy to see why people who sleep on Godrej Interio mattresses always have a spring in their stride.

S	Dreams Range	01
	Orthomatic Range	17
Z Ш	Comfort Range	23
	Posture Support Range	30
H Z	Mattress Bed	36
0	Bed	40
O	Sofa Cum Bed	44
	Accessories	46
	Dealer Network	57





'Dream sleeps' do come true. The Dreams Range is expertly crafted to deliver luxurious comfort, down to the little details. Plus, the mattresses in this elite collection boast of the flexibility to adapt to any body type.

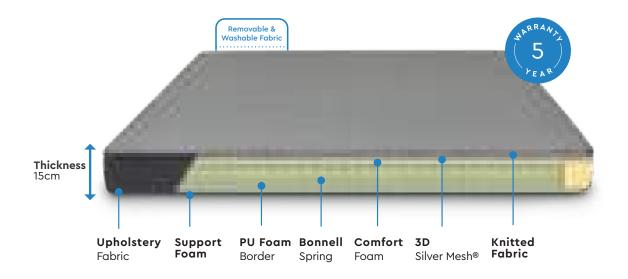
A breakthrough feature that ensures you get the sleep you've been dreaming of, any time of the day. And wake up with new bounce that instantly lifts your spirits for the better.

Crafted to dream-like perfection for a peaceful sleep.



Air Sense

Experience how it feels, to **sleep on a cloud.**





- The top layer contains the innovative 3D silver mesh® (a three-dimensional multifilament,interwoven open-wire 'spaghetti-like' material) that creates 95% free air space next to your body to facilitate good airflow to ensure smart temperature regulation and longer quality sleep
- Your body experiences a floating feeling that comes with the pressure-relieving support at every mattress point
- The air circulation inside the 3D Silver Mesh helps remove moisture from the surface
- Easily removable and washable top cover and 3D silver mesh layer let the mattress stay clean and fresh
- Enhanced comfort with Bonnell spring core

Black Forest

Fall into the lap of comfort.

 ${\sf ComfyMeter}$




- Uniquely shaped mattress with waterfall and no tape edge on top
- The Charcol Color Floral Knitted fabric and the unique shape is a differentiator
- Visco Elastic foam (memory foam) is used on top which contours the body shape by gaining body temperature
- Foam used as the base to provide adequate support for reclining body

Nimbus

Better morning

to you.




- Highly premium luxury spring mattress with pillow top
- Better stability and instant response to body movements due to pocket spring construction
- First time use of cool gel fabric with memory foam quilting
- Double layer of memory foam (in topper and quilting) provides maximum comfort and cushioning

Mist®

Flexible to your

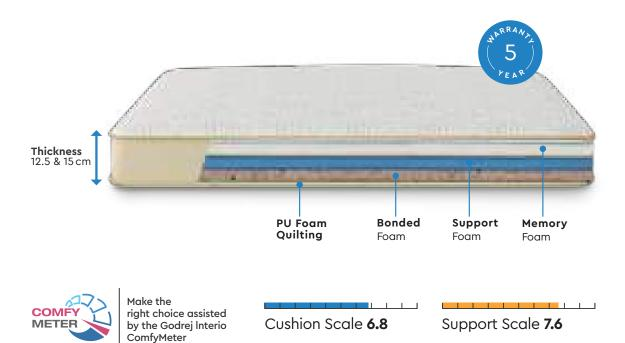
idea of sleep.



- Highly premium luxury spring mattress with Euro Top
- HR foam Euro Top's elastic cell structure offers sustained support to body contours
- Better stability and instant response to body movements due to pocket spring construction

Spinefine®

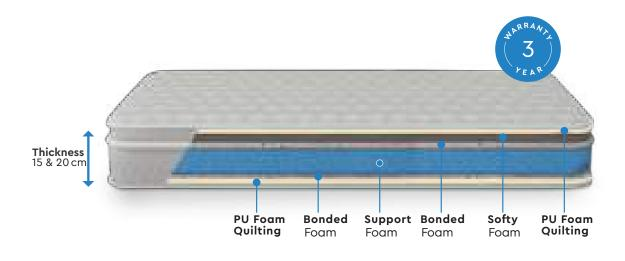
A mattress with a spine.



- Designed to completely unload the stress off the spine and allow for the natural curve of the lower back
- Memory foam top contours around the body supporting each pressure point evenly
- The breathable fabric makes it a must for summers

Elegenza

Sleep stylishly.




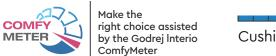


- The softer and conforming foam hugs to your body while you sleep
- Its elegant two-tone quilting gives it an aesthetic appeal
- The breathable knitted fabric allows airflow making summers cooler
- The unique construction will enable the mattress to stay comfortable for a longer period of time
- The Eurotop style mattress adds an extra layer of softness and cushioning

D-Plus (Dual Magic Plus)

Twice the charm in one sleep.





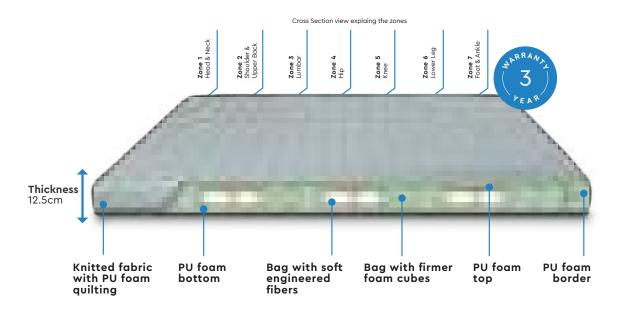




- Combination of support foam and soft foam built for the best sleep
- Flexibility of being usable on both sides
- Quilted fabric lends it a luxurious feel and comfort
- Mid layer bonded foam lends balance and support to mattress structure
- The lighter side fabric indicates softer surface while darker side fabric indicates firm surface

Cuddle Cube

Mattress that knows, every body part matters.



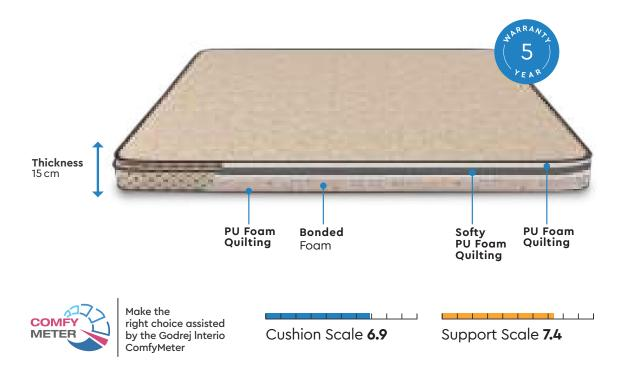
Design registration No.: 320490



- With seven segments to support the body's contours while sleeping, this mattress aims to give you the best sleep
- Cuddle Cube helps you sleep longer without getting disturbed by the numbness of the shoulder and hips
- The segments in this mattress are made out of bags filled with foam cubes and Engineered Fiber to respond to the body. This mattress is created with the best use of 'traditional knowledge of mattress making'
- The unique bag construction ensures that the mattress is durable and free of maintenance, unlike traditional mattresses

Glow

Rest. Assured.




- Pillow Top style mattress with premium look and comfort
- Unique offering with 10.16 cm Core + 5.08 cm top layered mattress in foam combination segment
- Use of high quality fabric on top, side and bottom
- Perfect combination of cushioning, support and flexibility due to right mix of layers and material
- Bonded Foam Core which provides optimum support and firmness
- Use of Softy foam and PU foam quilting in the top layer ensures adequate cushioning effect

Mesmerize

Puts elegance

in every break you take.



- Derives its elegance from the Double **Euro Top** style made of velvet fabric
- Natural latex on top to reduce pressure, reduces tossing and turning
- Spring Carcass in the base for adequate support to body
- Premium Double knitted jacquard fabric with 400 GSM for plush look
- Increased thickness for more cushioning

Nova

Deep sleep guaranteed.



- Combination mattress made of five layers
- Memory foam top with premium self quilted fabric to provide supreme comfort
- Sturdy layer of bonded foam for extra support and pressure relief
- The use of coir and memory foam offers comfortable sleep and great design

Ultima Plus®

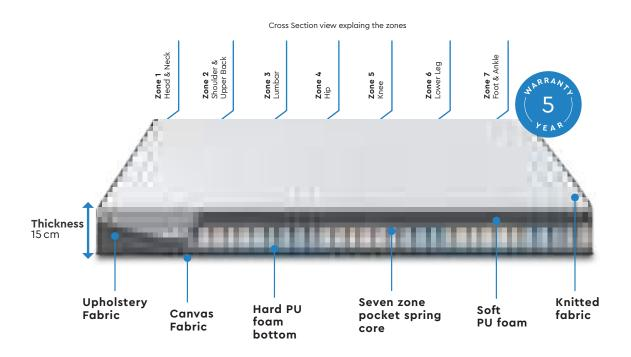
The perfect fit for your body type.



- Premium Memory Foam Top layer which takes the user's body shape and contours itself accordingly for ultimate comfortable experience
- Enhanced specifications with a softy foam layer under memory foam top
- Softy Foam layer is used as it has more supple feel to the reclining body
- Bonded foam is used in the base to provide for ultimate support and firmness
- Use of 240 GSM Lavender premium knitted fabric to provide aesthetic look and appeal

Sleep Grande

Superior comfort mapped, shaped and delivered.

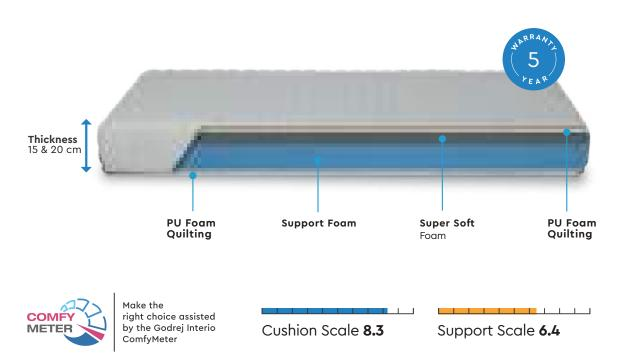




- Mattress with 7 Zone Pocket Spring system according to the different zones of the body
- It supports & comforts your body shape accurately. It holds you from head to toe and gives you a very comfortable sleep
- By offering the best support required for different parts of our body, this mattress helps keep the spine's natural shape while sleeping
- Sleep Grande has unique styling. The Top Cover is made of soft Knitted Fabric, and the side cover is made with upholstered fabric for durability and strength
- · The sizes of the mattress can be customized

Melody®

Makes everyday sleep, **elegant.**



- Beautiful design with tape edging for premium look
- · Special sparkle fabric and plush soft foam for cozier feel
- Tough fabric designed for use by kids & youngsters
- Joint-free cap top style quilting




The pioneering technology behind the Godrej Interio Posture Support Range understands sleep and more importantly, understands your body-weight to guarantee a perfect sleep. Whatever position your body finds itself while you sleep, there's adequate support to your spine to retain its natural shape and avoid needless stress at the touchpoints. This means that a peaceful sleep comes naturally, leading to lasting freshness the following day. A range of mattresses that truly has your back in more ways than one.

Mattresses that always have your back.



Orthomatic® Deluxe

Resolve your problems with sleep.






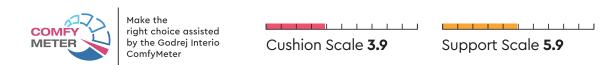
- Designed after intensive research to keep all orthopaedic problems at bay
- Highly durable with a 10-year warranty
- Perfect for sound sleep without stiffness or muscular discomfort
- Usable on both sides

Orthomatic® Regular

The orthopaedist

that's always ready for you.






- · Added durability due to bonded foam
- Gives complete rest to the spine
- Usable on both sides
- Specially designed for back problems

Ortho Plus

Put your backache **behind you.**






- Double-layered combination foam mattress comprising bonded and convoluted foam
- The increased airflow generated due to the convoluted foam complements the support and solid structure of the bonded foam by regularizing pressure points in the body
- First time use of the premium double jacquard fabric for top surface, with a contrasting side fabric

Vertebro NX®

Relaxation that sinks into your bones.









- Core layer made of rebounded foam for highest durability and ortho-support
- 25 mm thick foam at the top and bottom for enhanced comfort
- Color coordinated knitted fabric for better gesthetics



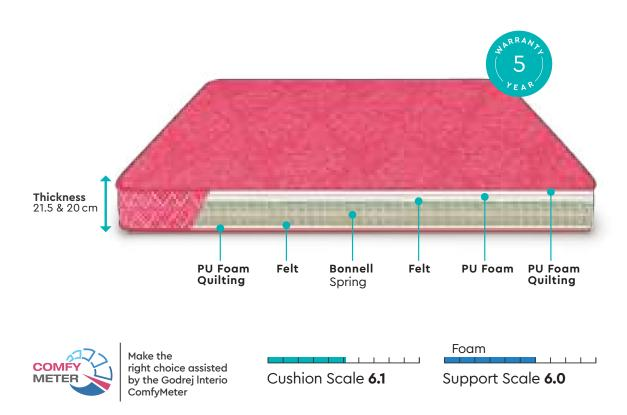
This range knows how to artfully combine unmatched comfort with an unbeatable price. The result is a product with unmistakable value that keeps you cosy in the knowledge that mattresses just don't come any better.



Restomatic Series

Big on comfort,

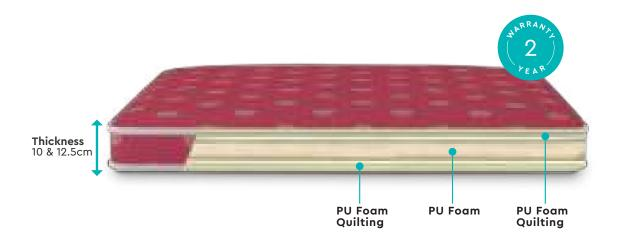
light on the pocket.



- Attractive Maroon Jacquard fabric with lustre, soft feel and pattern
- Single side usable Mattress Design
- Two Different layers of PU Foam in-built for extra cushioning and balance
- Superior quality in-house manufactured Bonnell springs
- Foam Borders are provided at all the sides to avoid bending / tilting at the edges

Lotus Pro

Make lazy **fashionable.**






- The complete foam quilted mattress gives you highly desirable comfort
- The soft foam quilting provides the perfect amount of cushion contouring in conjunction with providing proper firm support
- The stitched bonded fabric provides excellent tear resistance and performance

Tulip

Soft on the outside. **Tough within.**



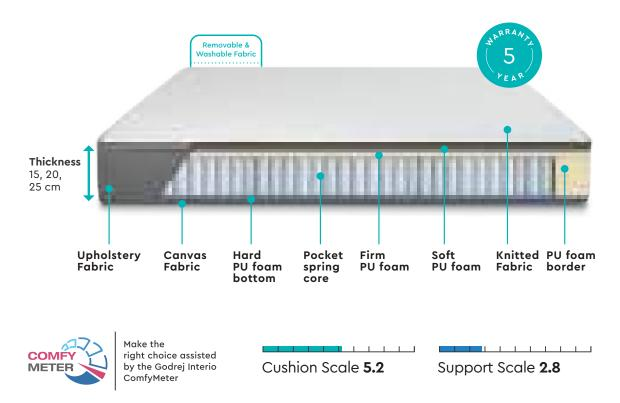


- · Perfect combination of coir and foam
- Added layer of comfortable PU foam
- High density coir provides firm base that offers firmness & support to back
- Foam quilting for added cushioning

Ogma

Shaped to sculpt

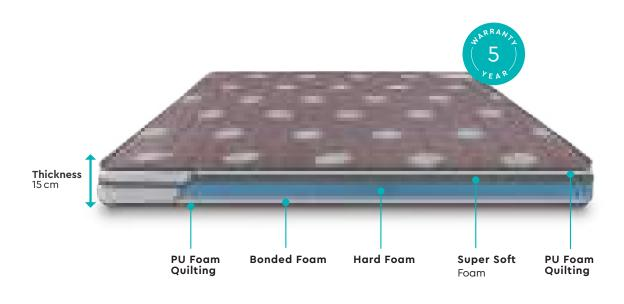
the best sleep for you.



- Ogma's core is constructed with cylindrical-shaped springs, making the mattress softer
- Pocket Springs prevent transferring the effect of moving on the mattress so that the 2nd person is not disturbed during sleep
- The top layer of Ogma is constructed with a combination of soft and mild-firm foam to give adequate comfort to the body's contours
- Thick foam blocks are used on the four sides of Ogma so that the edges are stronger to give support while sitting on the edge or sleeping
- Ogma comes in 3 different thicknesses (15cm, 20cm, 25cm) to ensure the ergonomic convenience of getting in and out of bed. One can choose the thickness based on the height of the bed
- The removable top cover in white can be machine washed and dried, which helps keep your sleeping surface tidy

Snugly

Unparalled coziness, superior durability.





- A combination of soft foam and hard foam is used here to provide better cushioning as well as adequate support to the body.
- The bonded foam used in the bottom of the mattress helps avoid sinking of the body
- High thickness PU Foam Layer in quilting provides extra cushioning and makes the mattress feel soft & relaxing
- Attractive Jacquard fabric with color coordination tape edge for ambience

Posture Support Range

the Godrej Interio Posture Support
Range is that it is designed and
personalised based on your body
weight. The best mattress is the
one which supports the body
weight when you are sleeping.
As each one of us are different, we
need specific mattresses to suit our
body type.

Whatever position your body finds itself while you sleep, there is adequate support to your spine to retain it's natural shape and avoid needless stress at the touchpoints. A peaceful sleep hence comes naturally, leading to lasting freshness the following day. A range of mattresses that truly gives you all the support you need.

Never wake up on your wrong side.



The composition of materials used under each category is designed specifically to cater to different body types thus taking care of the pressure being generated by body-weight. The Posture Support mattress range is constructed by arranging materials with a logic developed from our research (pressure neutralising logic) to neutralise the pressure-points generated by body contours. The layers and segments are designed with materials of variable support value to take care of the body-weight variations. We have designed the mattress for three different body types:

- Lean built LB (40kg to 60kg)
- Moderate built MB (50kg to 90kg)
- High built HB (80kg to 110 kg).

Pressure distribution Top layer

SLEEP ESSENTIAL MATTRESS

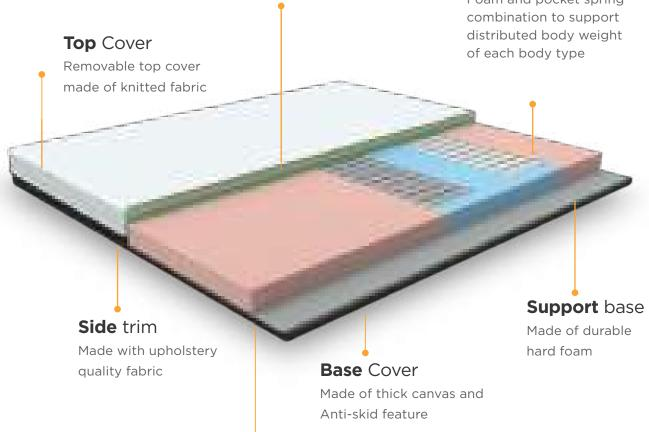
Combination of soft foam for each body type

SLEEP COMFORT MATTRESS

Memory foam and soft foam combination for each body type

Pressure supporting core

Foam and pocket spring combination to support of each body type




Pressure Neutralizing Zones®

Sleep Essential

Get your pose right

even while sleeping.



Design registration No.: 29359 Patent: 201721033543



- The top layer is built with soft foam to offer comfort while sleeping on one's back
- Suited to each body type: Lean built (LB), Moderate built (MB) and High built (HB)
- The core of the mattress is built with a specially developed pocket spring and foam which supports the distributed body weight while the person sleeps on his/her side
- The white top-cover of the mattress is made of polyester knitted fabric for a tender feel to the body, which can be removed for washing to keep the freshness longer
- The base cover of the mattress is made of thick canvas to offer a durable base surface with an anti-skid feature

Sleep Comfort

Upgrade

your sleep experience.



Design registration No.: 29359 Patent: 201721033543



- Top layer made of memory foam and soft foam combination to take care of the pressures exerted while sleeping on the back
- Suited to each body type Lean built (LB), Moderate built (MB) and High built (HB)
- The core of the mattress is built with a specially developed pocket spring and foam which supports the distributed body weight while the person sleeps on his/her side
- The white top-cover of the mattress is made of polyester knitted fabric for a tender feel to the body, which can be removed for washing to keep the freshness longer
- The base cover of the mattress is made of thick canvas to offer a durable base surface with an anti-skid feature.

Mattress Bed

Orane

It's a bed... It's a matress, It's a mattress bed!

The Orane range is built with the functionality and flexibility of a bed and a mattress, making it a truly versatile product. This mattress bed can be transformed into a Sofa or a Corner Day-bed to facilitate multiple roles and spaces.

- Highly versatile with the functionality of both a mattress and a bed
- Along with its smart accessories, a variety of innovative spaces and utilities can be created
- Easily convertible into a bed, sofa, corner day bed and a variety of functionalities
- Available in 2 sizes



Explore more with Orane Range:

1) Make it a bed with low height headboard




Design registration no: 334904



Back - 1 No.

2) Use Orane Corner Back and other foam accessories to create your own corner



Design registration no: 334904



3) Orane Corner Back and other foam accessories to create own sofa



Design registration no: 334904



Fabrics are only indicative. Colour material pattern are subject to change for product improvement.

Bed

Turf

A sanctuary where your sleep finds new life.

Claim your Turf, your sanctuary of deep slumber. The Turf range has headboards with patterns and colours inspired by nature to

- Bed with fully upholstered finish
- Removable and washable upholstery
- Bed-base with options of storage and without storage
- Headboard with choice of 2 heights and 2 patterns
- Bedside pockets for a decluttered, clean and neat room
- Hydraulic lifting system for easier storage access



Variants

2 Headboards, 2 Patterns

Choose from the 2 Headboard options

The headboard is built with soft foam to provide ultimate comfort. It is upholstered with a deep blue polyester fabric with a velvet finish which can be machine washed. The headboard is available in two height and pattern variants to suit the proportion of your room and as per your taste.



Standard Headboard in Lines Pattern

Design registration no: 319639



High Headboard in Peak Pattern

Design registration no: 319901


2 Base Options

You have the freedom to design your Sleep Sanctuary with options to choose from the Turf range as per your taste, feel and convenience. Turf beds are upholstered with a deep blue velvet fabric, and they have a metal structure at their core. This upholstery is changeable and can be machine washed.

Turf with no storage

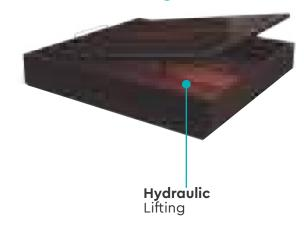


Turf without storage has pinewood slats with canvas covering its mattress base.

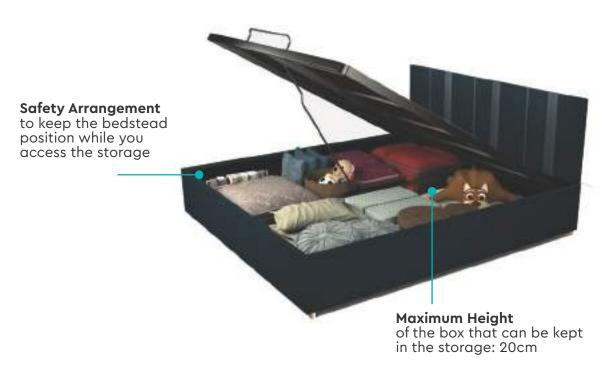


Option to fix the depth of the bed-stead at three heights (25cm & above Mattress, 20cm Mattress, 10/12.5/15cm Mattress) helps you keep the mattress at ergonomic height irrespective of the mattress thickness.

Turf with storage



Turf with storage has built in storage with Hydraulic lifting system with storage access. It facilitates you to accommodate the things which are lying around to help you declutter.



Equipped with a hydraulic lifting system, the Turf (with storage) variant provides ample space and easy access. It is recommended to use a mattress with the height ranging from 10 cm to 15 cm to get a comfortable ergonomic height and ease of opening the under storage. The mattress weight should be between 15 kg to 25 kg for Queen-sized bed and 25 kg to 35 kg for a King-sized bed.

- 120 Kg Capacity Gas Lift for Queen Sized Bed
- 150 Kg Capacity Gas Lift for King Sized Bed
- Not available in Single Size Bed

Sofa-cum-bed

Breeze sofa bed

A compact design that makes a statement. Our sofa-cum-bed features a three-fold design with a fixed back cushion and to give you utmost comfort without taking up too much space.

Dimensions

Mattress Form (cm)	(cm) Sofa Form (cm)	
L-180 W-90 T-15	H-68 W-90 D-76	
L-180 W-150 T-15	H-68 W-150 D-76	



Easy bed

The new name for 'flexible comfort.'

- 4-in-1 mattress for multi-purpose use
- Easy to store and carry around
- Alternates as center table, lounge, sitting space, mattress

Dimensions

182 cm x 76.2 cm x 7.5 cm

182 cm x 91.44 cm x 7.5 cm



Accessories

Our mattresses enjoy fine company in our exquisite range of accessories that both stand out on their own, and complement the decor of your home.

They're made from the finest soft textiles with an appeal that's equal parts inviting and homely. Oh, the luxury of knowing that your life is truly in a comfortable place!



Pillows



Apollo

Dimensions: 43 × 69 cm

Box shaped pillow with side walls & extra filling for premium support. The fibre filling is soft and comfortable. It offers support for your head and neck that is essential for a good night's sleep.



Fresh

Dimensions: 43 × 69 cm

Designed to repel dust or micro-organisms due to its super fine fibres, Fresh promises a healthy and rejuvenating sleep environment.



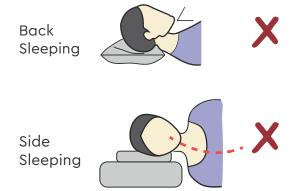
Wonder

Dimensions: 43 × 69 cm

Quilted pillow with micro peach finish, is made to transport you to a world of luxurious and rejuvenating sleep.

Pillows

How Important is it to use the pillow of correct thickness?

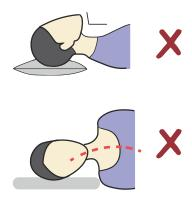


If the pillow is thicker than required.

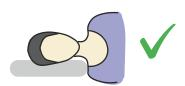
A pillow that is too high angles the neck upwards causing discomfort and straining the neck which results in neck pain.

If the pillow is thinner than required.

A pillow that is too low angles the neck downwards causing discomfort.



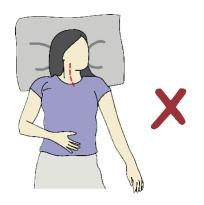




Sleeping with Pillow of the correct thickness.

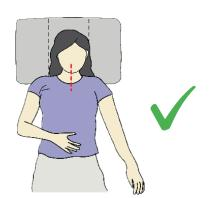
A pillow that is at the proper position helps the neck alignment to remain neutral.

What is the importance of the shape of the pillow?



Sleeping with pillows of Uniform Thickness

A pillow that doesn't support your head and neck properly can create tension in your neck muscles, and cause neck pain and strained neck.



Sleeping with Ergonomic Designed pillows

Using ergonomically designed pillows ensure your head and neck to stay in straight position through out your sleep.

Why we need a pillow which is suitable for side and back sleeping posture?

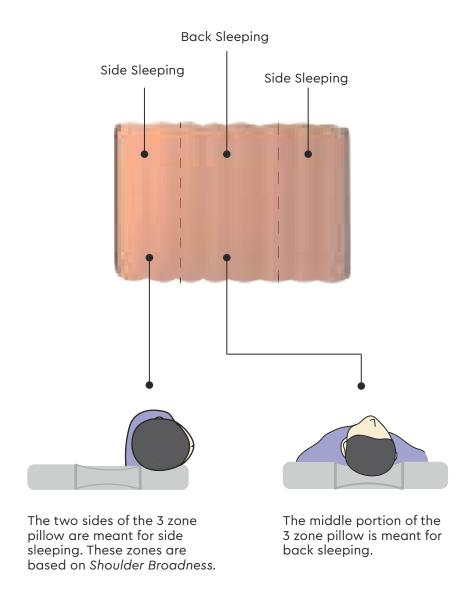


Usually people change the sleep posture as sleep progresses.

Your sleeping posture is always a mix of side and back even if you have a prominent sleeping posture. So it's important to use a pillow which can accommodate the ergonomic requirement of both these postures.

Fabrics are only indicative. Colour material pattern are subject to change for product improvement.

Unique 3-Zone Ergonomic Pillows



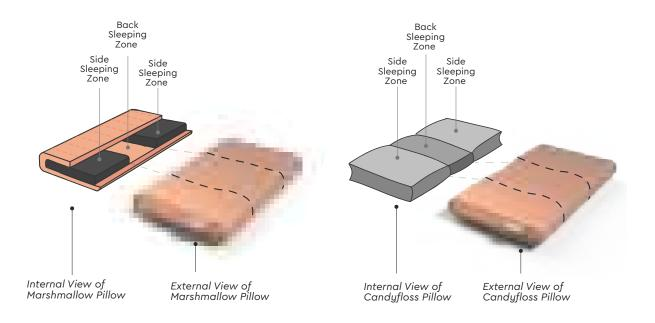
The 3-Zone pillows are designed keeping in mind the need of keeping the head position and neck posture aligned throughout your sleep. The pillows have been divided in '3 Zones' to give variable support to the head and the neck while sleeping either on the side or the back.

Marshmallow

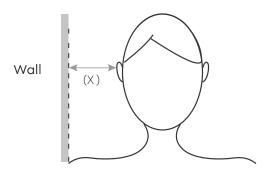
Marshmallow Range is designed for those who prefer firmer pillows. It is made of Polyurethane Foam. The insides of the Pillow demonstrates clear segmentation of the 3 zones. These zones are defined for side and back sleeping. Marshmallow comes in three thickness; Small, Regular and Big.

Candyfloss

Candyfloss Range is designed for those who prefer softer pillows. It is made of Virgin Polyester Fiber. The insides of the Pillow demonstrates clear segmentation of the 3 zones. These zones are defined for side and back sleeping. Candyfloss comes in two thickness; **Regular and Big**



Choosing the right pillow thickness of Candyfloss and Marshmallow



Method to measure the shoulder to ear, Stand close to a wall and measure the distance between your wall and the ear.

	Shoulder to Ear Range (x)	Pillow Type	Thickness
Candyfloss	Below 12.5cm	Regular	8.5 cm
	Above 12.5cm	Big	11 cm
Marshmallow	Below 10cm	Small	6 cm
	10cm to 12.5cm	Regular	8.5 cm
	Above 12.5cm	Big	11 cm

Use the above chart and find your match

(*Actual thickness (height) of the Pillow may vary up to 1 cm due to the flexibility of the material. The thickness is not uniform throughout the length of the Pillow because of the 3 zone construction. It is only applicable to the side zones for side sleeping. Centre zone for back sleeping will always be lesser.)



Fabrics are only indicative. Colour material pattern are subject to change for product improvement.

Multifunctional Wedge Pillow

For Efficient Work from Home Days

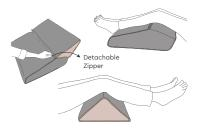
Marshmallow wedge Pillow is a unique solution to help you use the same Pillow in multiple ways for different activities and postures that you adopt before and during sleep. It is an extremely effective Pillow when it comes to work from home. The wedge Pillow can be moulded into various postures like Reading Pose, Inclined Sleeping Pose and Raised Knee Pose. It is the resultant of our effort to provide with better sleeping and working solutions to help you sleep better.



Reading Posture



Inclined Sleeping Posture



Raised Knee Posture

Mattress Protector

Sentinel-CT

Sentinel Mattress Protector provides the perfect physical layer to protect against bed bugs, dust mites, and allergens. Constructed with breathable fabric, Sentinel-CT provides excellent moisture management. Available in white and grey colours.

Dimensions

Length (cm)	Width (cm)	
180	90	
180	180	
188	180	
195	90	
195	150	
195	180	



Bolsters & Cushions



ComfyLife Cushion

Dimensions: 40.5 × 40.5 cm

Fills life with comfort, fills you with joy. Made from fine anti-allergic siliconized microfibers for more softness and low rebound for support. Elegant white Polyester Fabric to give plush look and feel.

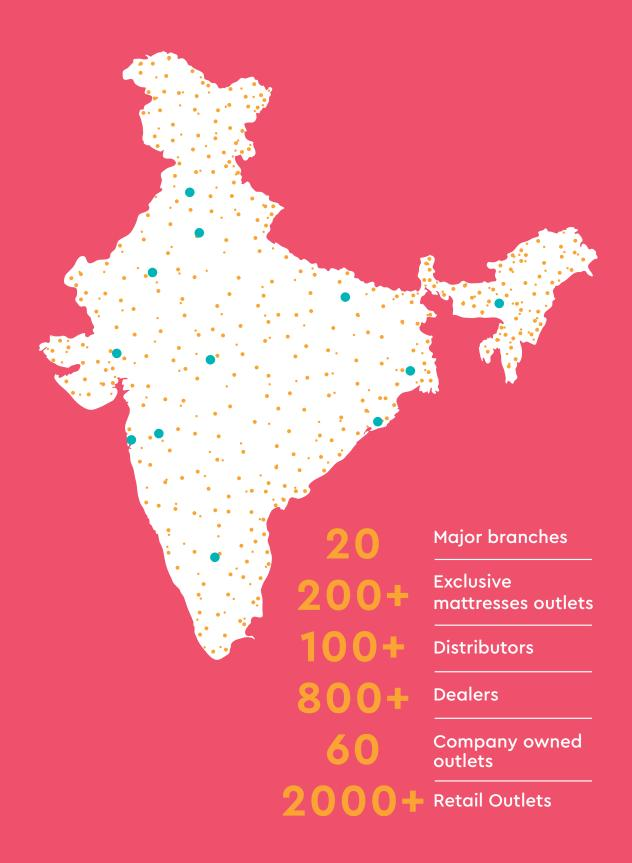


ComfyLife Bolster

Dimensions: 60.9 × 22.8 cm

Complete the look of your bed or sofa by adding one of these beautiful bolsters. Made with high-grade materials and designed to last long, they look great and offer you with utmost relaxation. (Hard and soft variant available)

India, we've got your back.















goog interio talk green. walk green.

An initiative by Godrej Interio, the first Indian furniture company with GREENGUARD certified products

AVAILABLE IN OVER 600 LOCATIONS ACROSS INDIA Put some play into your work by visiting godrejinterio.com

MODULAR FURNITURE • DESKING • SEATING • STORAGE • INTERIORS • LAB • MARINE • HEALTHCARE • HOME

Local Address		

National

North: Delhi, Chandigarh, NCR, Lucknow South: Chennai, Bengaluru, Hyderabad, Kochi West: Mumbai, Ahmedabad, Bhopal, Pune East: Kolkata, Bhubaneswar, Guwahati, Patna In keeping with the Godrej policy of continuous development and improvement, the design, dimension and specification may be updated without prior notice or obligations. Form, Colour and Finish of product in this document are representative of design intent and may vary from actual. Colour options depicted in this catalogue are as close to what modern printing processes allow. All dimensions are in 'cm' and are subject to commercial tolerance. Our products are meant for indoor use only.

Godrej & Boyce Mfg. Co. Ltd.

Godrej Interio, Pirojshanagar, Vikhroli (W), Mumbai -400 079. Toll Free Number: 1800-267-1122. Fax: +91-22-6796 1503

Email: interio@godrej.com

Website: www.godrejinterio.com

Follow us on







